UNIT	CONDENSER	
MODEL #	ATC-1004F	SCALE NTS

## EVAPCO, INC. Evapeo

DWG. # CW4C073612-DRA-ST REV. SERIAL # DATE 5/13/2024

DRAWN BY:

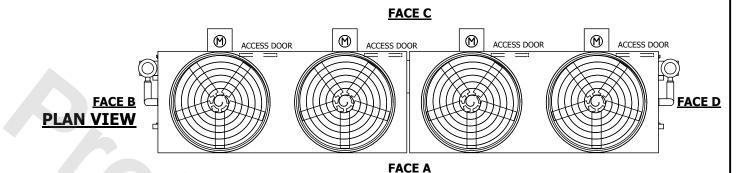
TAM

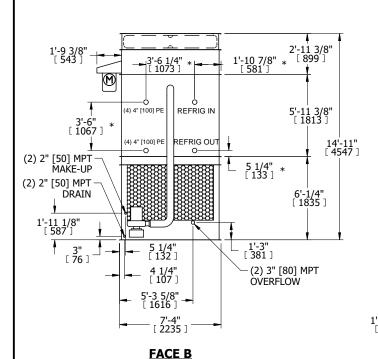
## NOTES:

**SHIPPING** 

WEIGHT

- 1. (M)- FAN MOTOR LOCATION
- 2. HEAVIEST SECTION IS FAN/CASING SECTION
- 3. MPT DENOTES MALE PIPE THREAD
  FPT DENOTES FEMALE PIPE THREAD
  BFW DENOTES BEVELED FOR WELDING
  GVD DENOTES GROOVED
  FLG DENOTES FLANGE
  PE DENOTES PLAIN END
- 4. +UNIT WEIGHT DOES NOT INCLUDE ACCESSORIES (SEE ACCESSORY DRAWINGS)
- 5. MAKE-UP WATER PRESSURE 20 psi MIN [137 kPa], 50 psi MAX [344 kPa]
- 6. \*-APPROXIMATE DIMENSIONS DO NOT USE FOR PRE-FABRICATION OF CONNECTING PIPING
- 7. 3/4" [19mm] DIA. MOUNTING HOLES. REFER TO RECOMMENDED STEEL SUPPORT DRAWING.
- 8. DIMENSIONS LISTED AS FOLLOWS: ENGLISH FT-IN METRIC [mm]



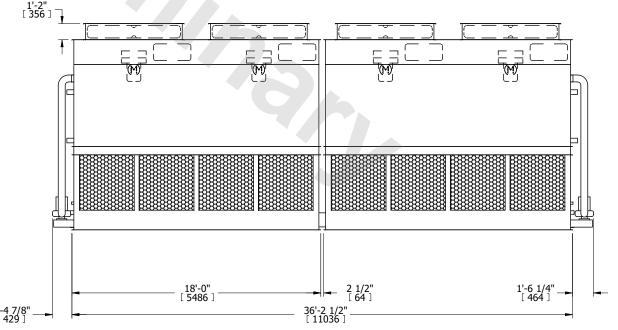


55680 lbs+ [25260] kg+

OPERATING

WEIGHT

60430 lbs+ [27415] kg+



**FACE** A

22040 lbs+ [10000] kg+

HEAVIEST SECTION

WEIGHT

NO. OF SHIPPING SECTIONS