UNIT	COOLING TOWER	
MODEL #	AT 110-2J12	SCALE NTS

EVAPCO, INC. Evapeo

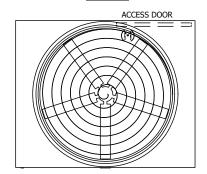
WG. #	T3TM1224-DRD-ST	REV
ERIAL #		DATE 5/19/2024

## NOTES:

- 1. (M)- FAN MOTOR LOCATION
- 2. HÉAVIEST SECTION IS UPPER SECTION
- 3. MPT DENOTES MALE PIPE THREAD FPT DENOTES FEMALE PIPE THREAD BFW DENOTES BEVELED FOR WELDING **GVD DENOTES GROOVED** FLG DENOTES FLANGE
- 4. +UNIT WEIGHT DOES NOT INCLUDE ACCESSORIES (SEE ACCESSORY DRAWINGS)
- 5. MAKE-UP WATER PRESSURE 20 psi MIN [137 kPa], 50 psi MAX [344 kPa]
- 6. 3/4" [19MM] DIA. MOUNTING HOLES. REFER TO RECOMENDED STEEL SUPPORT DRAWING.
- 7. DIMENSIONS LISTED AS FOLLOWS: **ENGLISH FT-IN** [METRIC] [mm]

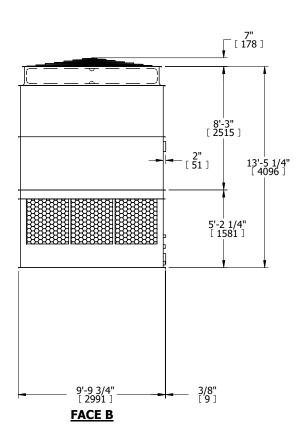


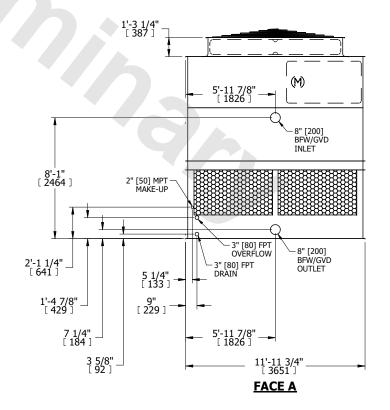




**FACE D** 

**FACE A** 





**SHIPPING** OPERATING HEAVIEST SECTION 6690 lbs+ [3035] kg+ 11650 lbs+ [5285] kg+ WEIGHT WEIGHT WEIGHT

4270 lbs+ [1940] kg+

NO. OF SHIPPING SECTIONS

DRAWN BY: JLG