UNIT **CLOSED CIRCUIT COOLER** SCALE NTS MODEL # ATWB 10-3I12

EVAPCO, INC. Evapeo

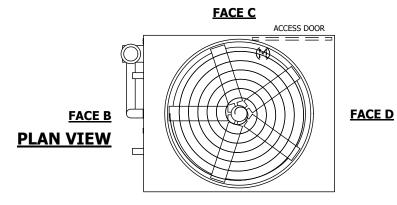


DWG. # REV. WB3TM1206-DRC-ST DATE 5/15/2024 SERIAL #

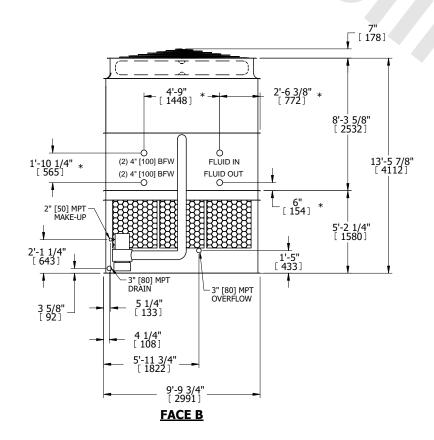
## NOTES:

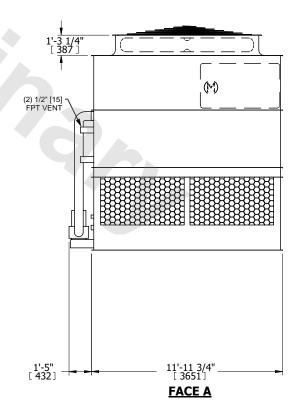
- 1. (M)- FAN MOTOR LOCATION
- 2. HEAVIEST SECTION IS UPPER SECTION
- 3. MPT DENOTES MALE PIPE THREAD FPT DENOTES FEMALE PIPE THREAD BFW DENOTES BEVELED FOR WELDING **GVD DENOTES GROOVED** FLG DENOTES FLANGE PE DENOTES PLAIN END
- 4. +UNIT WEIGHT DOES NOT INCLUDE ACCESSORIES (SEE ACCESSORY DRAWINGS)
- 5. MAKE-UP WATER PRESSURE 20 psi MIN [137 kPa], 50 psi MAX [344 kPa]
- 6. \*-APPROXIMATE DIMENSIONS DO NOT USE FOR PRE-FABRICATION OF CONNECTING
- 7. 3/4" [19mm] DIA. MOUNTING HOLES. REFER TO RECOMMENDED STEEL SUPPORT DRAWING.
- 8. DIMENSIONS LISTED AS FOLLOWS:

**ENGLISH FT-IN** METRIC [mm]









SHIPPING	12390 lbs+ [5625] kg+	OPERATING	19900 lbs+ [9030] kg+	HEAVIEST SECTION	9840 lbs+ [4465] kg+	NO. OF SHIPPING SECTIONS	2	DRAWN BY:
WEIGHT	12390 IDST [3023] NGT	WEIGHT	19900 IDST [9030] NGT	WEIGHT	3040 IDST [4403] NGT		_	SLK