UNIT **CLOSED CIRCUIT COOLER** MODEL # NTS ATWB 9-7M14-Z

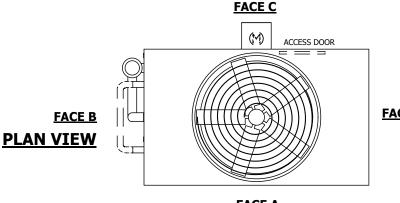
EVAPCO, INC. evapco



DWG. # REV. WB3091414-DRC-SF DATE 5/15/2024 SERIAL #

NOTES:

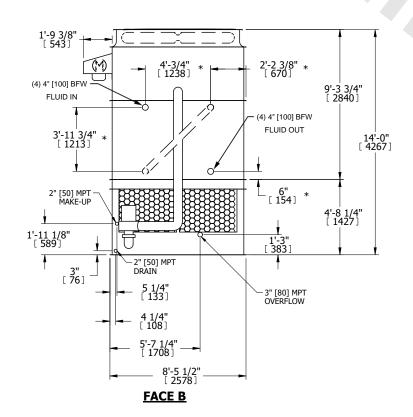
- 1. (M)- FAN MOTOR LOCATION
- 2. HEAVIEST SECTION IS UPPER SECTION
- 3. MPT DENOTES MALE PIPE THREAD FPT DENOTES FEMALE PIPE THREAD BFW DENOTES BEVELED FOR WELDING **GVD DENOTES GROOVED** FLG DENOTES FLANGE PE DENOTES PLAIN END
- 4. +UNIT WEIGHT DOES NOT INCLUDE ACCESSORIES (SEE ACCESSORY DRAWINGS)
- 5. MAKE-UP WATER PRESSURE 20 psi MIN [137 kPa], 50 psi MAX [344 kPa]
- 6. *-APPROXIMATE DIMENSIONS DO NOT USE FOR PRE-FABRICATION OF CONNECTING
- 7. SERIES FLOW PIPING AND AUX. CROSSOVER DRAIN BY OTHERS.
- 8. 3/4" [19MM] DIA. MOUNTING HOLES. REFER TO RECOMMENDED STEEL SUPPORT DRAWING.
- 9. DIMENSIONS LISTED AS FOLLOWS: **ENGLISH FT-IN** METRIC [mm]

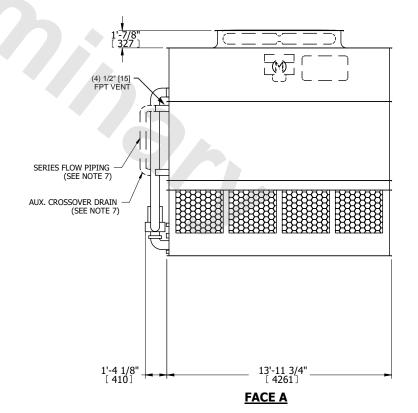


FACE D

DRAWN BY: JLG

FACE A





NO. OF SHIPPING SECTIONS **SHIPPING** OPERATING HEAVIEST SECTION 19330 lbs+ [8770] kg+ 28270 lbs+ [12825] kg+ 17320 lbs+ [7860] kg+ WEIGHT WEIGHT WEIGHT