CLOSED CIRCUIT COOLER MODEL# ESW4 12-22J12-LP NTS

EVAPCO, INC. Evapeo



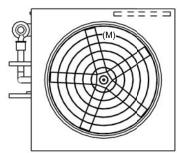
WX412122404P-DRA-ST SERIAL# 5/21/2024

NOTES:

- 1. (M)- FAN MOTOR LOCATION
- 2. HEAVIEST SECTION IS COIL SECTION
- 3. MPT DENOTES MALE PIPE THREAD FPT DENOTES FEMALE PIPE THREAD BFW DENOTES BEVELED FOR WELDING **GVD DENOTES GROOVED** FLG DENOTES FLANGE
- 4. +UNIT WEIGHT DOES NOT INCLUDE ACCESSORIES (SEE ACCESSORY DRAWINGS)
- 5. 3/4" [19MM] DIA. MOUNTING HOLES. REFER TO RECOMMENDED STEEL SUPPORT DRAWING
- 6. MAKE-UP WATER PRESSURE 20 psi MIN [137 kPa], 50 psi MAX [344 kPa]
- 7. DIMENSIONS LISTED AS FOLLOWS: **ENGLISH FT-IN** [METRIC] [mm]
- 8. * APPROXIMATE DIMENSIONS DO NOT USE FOR PRE-FABRICATION OF CONNECTING PIPING

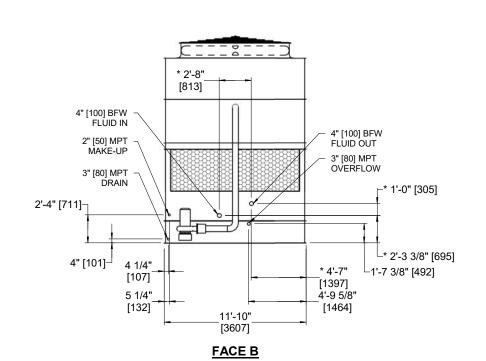
FACE C

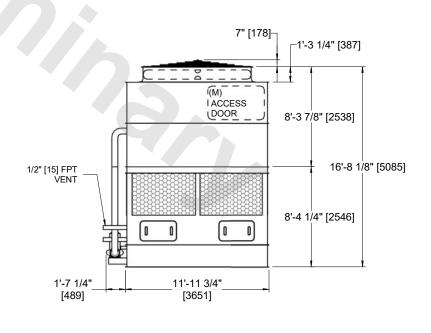




FACE D

FACE A





FACE A

NO. OF SHIPPING SECTIONS DRAWN BY: SHIPPING OPERATING 13360 lbs+ [6060] kg+ 20580 lbs+ [9335] kg+ HEAVIEST SECTION 8340 lbs+ [3785] kg+ **AWT** WEIGHT WEIGHT WEIGHT