UNIT	CONDENSER	
MODEL #	ATC-65E	SCALE NTS

EVAPCO, INC. Evapeo



DWG. # REV. WB3040608-DRE-ST DATE 9/6/2025 SERIAL #

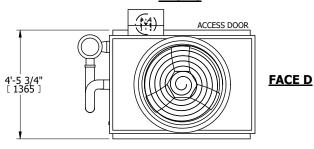
## NOTES:

- 1. (M)- FAN MOTOR LOCATION
- 2. HÉAVIEST SECTION IS UPPER SECTION
- 3. MPT DENOTES MALE PIPE THREAD FPT DENOTES FEMALE PIPE THREAD BFW DENOTES BEVELED FOR WELDING **GVD DENOTES GROOVED** FLG DENOTES FLANGE PE DENOTES PLAIN END
- 4. +UNIT WEIGHT DOES NOT INCLUDE ACCESSORIES (SEE ACCESSORY DRAWINGS)
- 5. MAKE-UP WATER PRESSURE 20 psi MIN [137 kPa], 50 psi MAX [344 kPa]
- 6. \*-APPROXIMATE DIMENSIONS DO NOT USE FOR PRE-FABRICATION OF CONNECTING
- 7. 3/4" [19mm] DIA. MOUNTING HOLES. REFER TO RECOMMENDED STEEL SUPPORT DRAWING.
- 8. DIMENSIONS LISTED AS FOLLOWS:

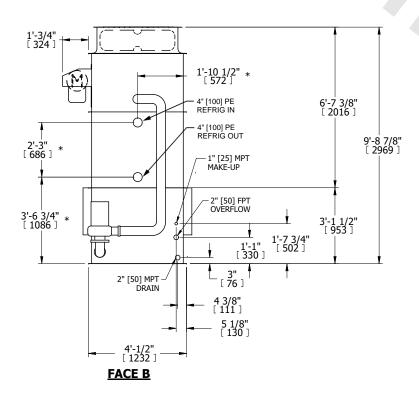
**ENGLISH FT-IN** METRIC [mm]

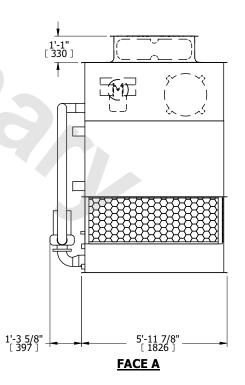


**FACE B PLAN VIEW** 



**FACE A** 





DRAWN BY: CAF NO. OF SHIPPING SECTIONS **SHIPPING** OPERATING HEAVIEST SECTION 4370 lbs+ [1985] kg+ 2650 lbs+ [1205] kg+ 3160 lbs+ [1435] kg+ WEIGHT WEIGHT WEIGHT