UNIT	CONDENSER	
MODEL #	ATC-926E	SCALE NTS

EVAPCO, INC. Evapeo

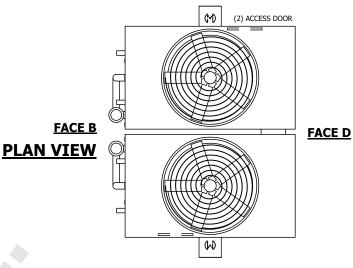


DWG. # REV. WB3171412-DRD-ST DATE 8/29/2025 SERIAL #

NOTES:

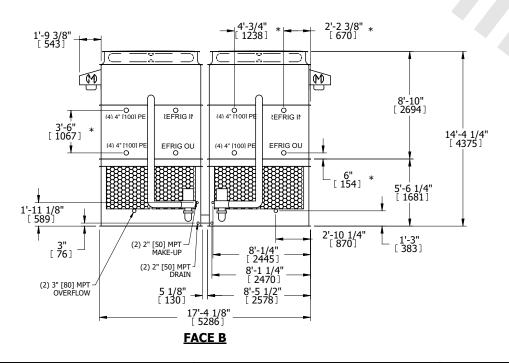
- 1. (M)- FAN MOTOR LOCATION
- 2. HÉAVIEST SECTION IS UPPER SECTION
- 3. MPT DENOTES MALE PIPE THREAD FPT DENOTES FEMALE PIPE THREAD BFW DENOTES BEVELED FOR WELDING **GVD DENOTES GROOVED** FLG DENOTES FLANGE PE DENOTES PLAIN END
- 4. +UNIT WEIGHT DOES NOT INCLUDE ACCESSORIES (SEE ACCESSORY DRAWINGS)
- 5. MAKE-UP WATER PRESSURE 20 psi MIN [137 kPa], 50 psi MAX [344 kPa]
- 6. *-APPROXIMATE DIMENSIONS DO NOT USE FOR PRE-FABRICATION OF CONNECTING
- 7. 3/4" [19mm] DIA. MOUNTING HOLES. REFER TO RECOMMENDED STEEL SUPPORT DRAWING.
- 8. DIMENSIONS LISTED AS FOLLOWS: **ENGLISH FT-IN** METRIC [mm]

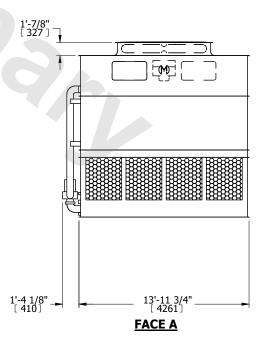




FACE A

FACE C





SHIPPING WEIGHT

34140 lbs+ [15490] kg+

OPERATING WEIGHT

44420 lbs+ [20150] kg+

HEAVIEST SECTION WEIGHT

15060 lbs+ [6835] kg+

NO. OF SHIPPING SECTIONS

DRAWN BY: SLR