UNIT	CONDENS	ER
MODEL #	ATC-920E	SCALE NTS

## EVAPCO, INC. EVAPCO

DWG. # CW4C073612-DRA-ST REV. SERIAL # DATE 8/29/2025

DRAWN BY:

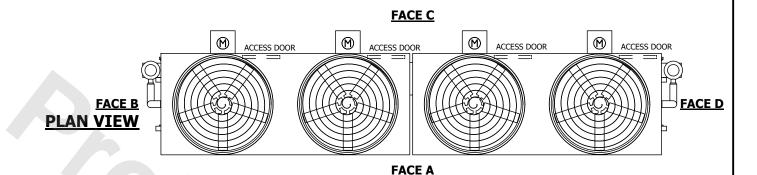
TAM

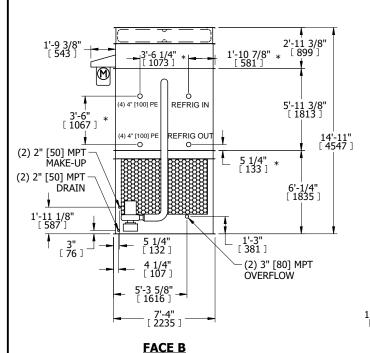
## NOTES

**SHIPPING** 

WEIGHT

- 1. (M)- FAN MOTOR LOCATION
- 2. HEAVIEST SECTION IS FAN/CASING SECTION
- 3. MPT DENOTES MALE PIPE THREAD
  FPT DENOTES FEMALE PIPE THREAD
  BFW DENOTES BEVELED FOR WELDING
  GVD DENOTES GROOVED
  FLG DENOTES FLANGE
  PE DENOTES PLAIN END
- 4. +UNIT WEIGHT DOES NOT INCLUDE ACCESSORIES (SEE ACCESSORY DRAWINGS)
- 5. MAKE-UP WATER PRESSURE 20 psi MIN [137 kPa], 50 psi MAX [344 kPa]
- 6. \*-APPROXIMATE DIMENSIONS DO NOT USE FOR PRE-FABRICATION OF CONNECTING PIPING
- 7. 3/4" [19mm] DIA. MOUNTING HOLES. REFER TO RECOMMENDED STEEL SUPPORT DRAWING.
- 8. DIMENSIONS LISTED AS FOLLOWS: ENGLISH FT-IN METRIC [mm]



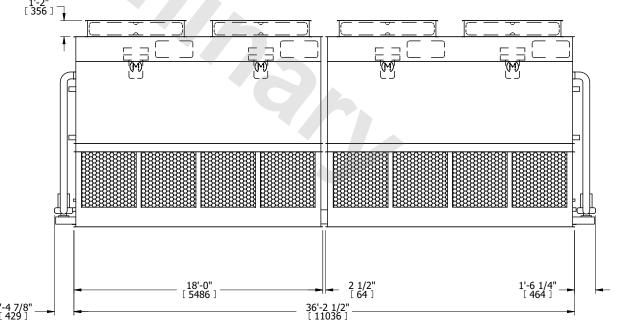


55180 lbs+ [25030] kg+

OPERATING

WEIGHT

59930 lbs+ [27185] kg+



**FACE A** 

21790 lbs+ [9885] kg+

HEAVIEST SECTION

WEIGHT

NO. OF SHIPPING SECTIONS