UNIT	COOLING TOWER			
MODEL #	AT 312-3J42	SCALE NTS		

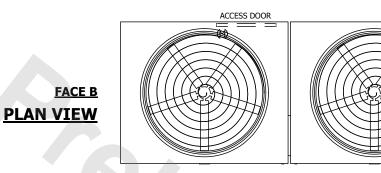
EVAPCO, INC. Evapeo

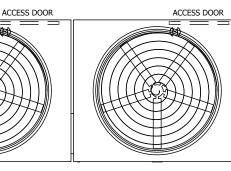
DWG. #	T3124236-DRD-ST	REV.	-
SERIAL #		DATE	9/5/2025

NOTES:

- 1. (M)- FAN MOTOR LOCATION
- 2. HÉAVIEST SECTION IS UPPER SECTION
- 3. MPT DENOTES MALE PIPE THREAD
 FPT DENOTES FEMALE PIPE THREAD
 BFW DENOTES BEVELED FOR WELDING
 GVD DENOTES GROOVED
 FLG DENOTES FLANGE
- 4. +UNIT WEIGHT DOES NOT INCLUDE ACCESSORIES (SEE ACCESSORY DRAWINGS)
- 5. MAKE-UP WATER PRESSURE 20 psi MIN [137 kPa], 50 psi MAX [344 kPa]
- 6. 3/4" [19MM] DIA. MOUNTING HOLES. REFER TO RECOMMENDED STEEL SUPPORT DRAWING
- 7. DIMENSIONS LISTED AS FOLLOWS: ENGLISH FT-IN [METRIC] [mm]

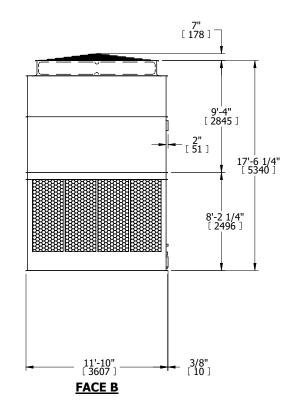
FACE C

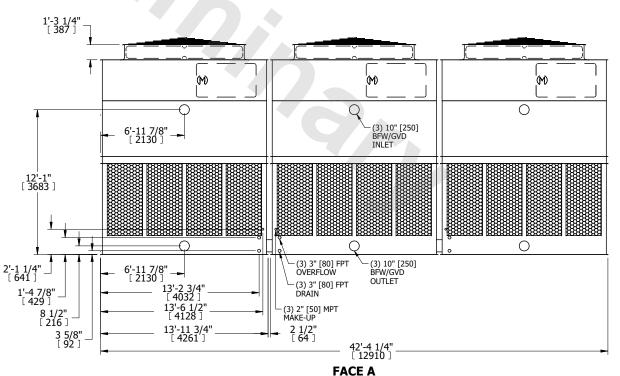




FACE D

FACE A





SHIPPING WEIGHT 27750 lbs+ [12590] kg+ OPERATING WEIGHT

49740 lbs+ [22565] kg+

HEAVIEST SECTION WEIGHT

6090 lbs+ [2765] kg+

NO. OF SHIPPING SECTIONS

DRAWN BY: KDS