UNIT COOLING TOWER

MODEL # AT 220-2M12 SCALE NTS

EVAPCO, INC. Evapeo

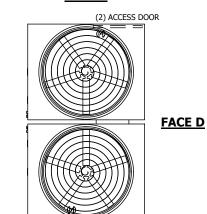
DWG. # T36M1224-DRF-ST REV. SERIAL # DATE 7/19/2025

## NOTES:

- 1. (M)- FAN MOTOR LOCATION
- 2. HÉAVIEST SECTION IS UPPER SECTION
- 3. MPT DENOTES MALE PIPE THREAD FPT DENOTES FEMALE PIPE THREAD BFW DENOTES BEVELED FOR WELDING GVD DENOTES GROOVED FLG DENOTES FLANGE
- 4. +UNIT WEIGHT DOES NOT INCLUDE ACCESSORIES (SEE ACCESSORY DRAWINGS)
- 5. MAKE-UP WATER PRESSURE
- 20 psi MIN [137 kPa], 50 psi MAX [344 kPa] 6. 3/4" [19MM] DIA. MOUNTING HOLES. REFER TO RECOMENDED STEEL SUPPORT DRAWING.
- 7. DIMENSIONS LISTED AS FOLLOWS: ENGLISH FT-IN

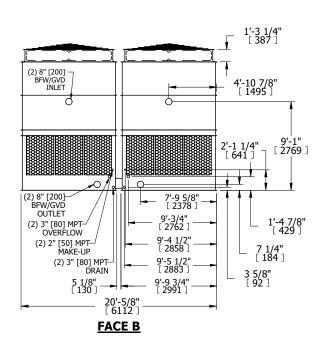
[METRIC] [mm]

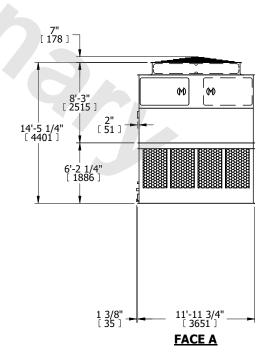




FACE B
PLAN VIEW

**FACE A** 





OPERATING WEIGHT

23760 lbs+ [10780] kg+

HEAVIEST SECTION WEIGHT

4470 lbs+ [2030] kg+

NO. OF SHIPPING SECTIONS

DRAWN BY: JLG