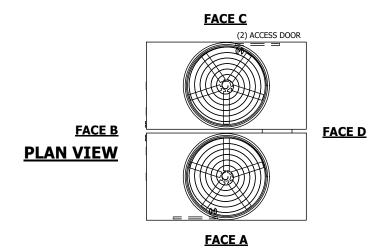
UNIT	COOLING TOWER	
MODEL #	AT 220-4N18	SCALE NTS

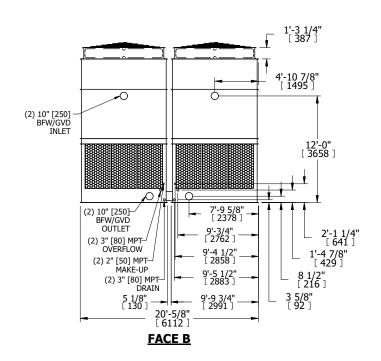
EVAPCO, INC. Evapeo

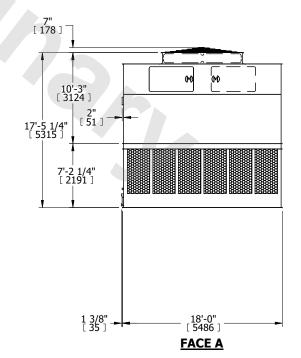
DWG. # T36M1848-DRF-ST REV. SERIAL # DATE 8/15/2025

NOTES:

- 1. (M)- FAN MOTOR LOCATION
- 2. HÉAVIEST SECTION IS UPPER SECTION
- 3. MPT DENOTES MALE PIPE THREAD
 FPT DENOTES FEMALE PIPE THREAD
 BFW DENOTES BEVELED FOR WELDING
 GVD DENOTES GROOVED
 FLG DENOTES FLANGE
- 4. +UNIT WEIGHT DOES NOT INCLUDE ACCESSORIES (SEE ACCESSORY DRAWINGS)
- 5. MAKE-UP WATER PRESSURE 20 psi MIN [137 kPa], 50 psi MAX [344 kPa]
- 6. 3/4" [19MM] DIA. MOUNTING HOLES. REFER TO RECOMMENDED STEEL SUPPORT DRAWING
- 7. DIMENSIONS LISTED AS FOLLOWS: ENGLISH FT-IN [METRIC] [mm]







SHIPPING WEIGHT 22780 lbs+ [10335] kg+ OPERATING WEIGHT 37980 lbs+ [17230] kg+ HEAVIEST SECTION WEIGHT 7480 lbs+ [3395] kg+ NO. OF SHIPPING SECTIONS 4 DRAWN BY: KDS