UNIT	COOLING TOWER	
MODEL #	AT 28-4I17	SCALE NTS

EVAPCO, INC.

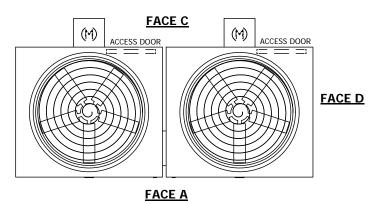


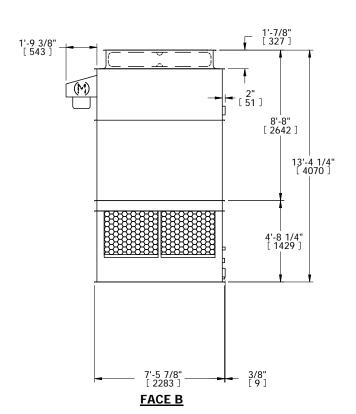
DWG. # REV. T3071748-DRD-ST DATE 8/26/2025 SERIAL #

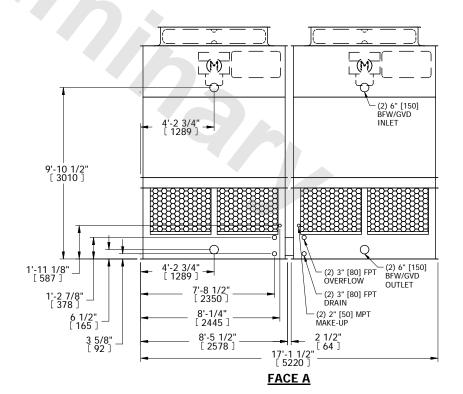
## NOTES:

- 1. (M)- FAN MOTOR LOCATION
- 2. HÉAVIEST SECTION IS UPPER SECTION
- 3. MPT DENOTES MALE PIPE THREAD FPT DENOTES FEMALE PIPE THREAD BFW DENOTES BEVELED FOR WELDING **GVD DENOTES GROOVED** FLG DENOTES FLANGE
- 4. +UNIT WEIGHT DOES NOT INCLUDE ACCESSORIES (SEE ACCESSORY DRAWINGS)
- 5. MAKE-UP WATER PRESSURE 20 psi MIN [137 kPa], 50 psi MAX [344 kPa]
- 6. 3/4" [19MM] DIA. MOUNTING HOLES. REFER TO RECOMENDED STEEL SUPPORT DRAWING.
- 7. DIMENSIONS LISTED AS FOLLOWS: **ENGLISH FT-IN** [METRIC] [mm]









**SHIPPING** 8320 lbs+ [3775] kg+ WEIGHT

**OPERATING** WEIGHT

13160 lbs+ [5970] kg+

HEAVIEST SECTION WEIGHT

2850 lbs+ [1295] kg+

NO. OF SHIPPING SECTIONS

DRAWN BY: JLG