| UNIT | COOLING TOWER | | | |
|---------|---------------|-----------|--|--|
| MODEL # | AT 112-3J12 | SCALE NTS | | |

EVAPCO, INC. Evapeo

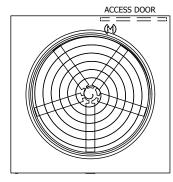
| WG. # | T3121236-DRD-ST | REV. | - |
|---------|-----------------|------|----------|
| ERIAL # | | DATE | 8/8/2025 |

NOTES:

- 1. (M)- FAN MOTOR LOCATION
- 2. HÉAVIEST SECTION IS UPPER SECTION
- 3. MPT DENOTES MALE PIPE THREAD FPT DENOTES FEMALE PIPE THREAD BFW DENOTES BEVELED FOR WELDING GVD DENOTES GROOVED FLG DENOTES FLANGE
- 4. +UNIT WEIGHT DOES NOT INCLUDE ACCESSORIES (SEE ACCESSORY DRAWINGS)
- 5. MAKE-UP WATER PRESSURE 20 psi MIN [137 kPa], 50 psi MAX [344 kPa]
- 6. 3/4" [19MM] DIA. MOUNTING HOLES.
 REFER TO RECOMMENDED STEEL SUPPORT DRAWING
- 7. DIMENSIONS LISTED AS FOLLOWS: ENGLISH FT-IN [METRIC] [mm]

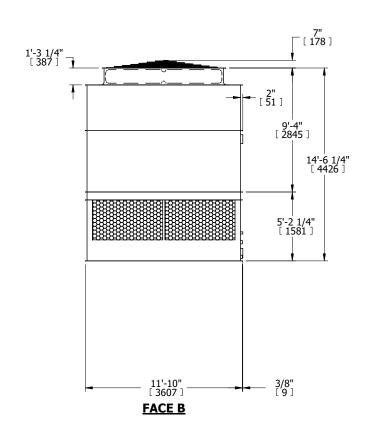
FACE C

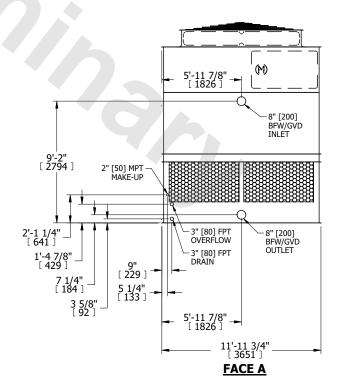
FACE B
PLAN VIEW



FACE D

FACE A





NO. OF SHIPPING SECTIONS 2 DRAWN BY: KDS

SHIPPING WEIGHT

7940 lbs+ [3605] kg+

OPERATING WEIGHT

14150 lbs+ [6420] kg+

HEAVIEST SECTION
WEIGHT

5540 lbs+ [2515] kg+