UNIT COOLING TOWER		
MODEL #	AT 26-2F17	SCALE NTS

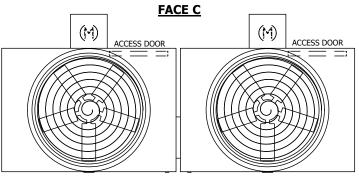
EVAPCO, INC. Evapeo

WG. #	T3061724-DRD-ST	REV.
ERIAL #		DATE 8/21/2025

NOTES:

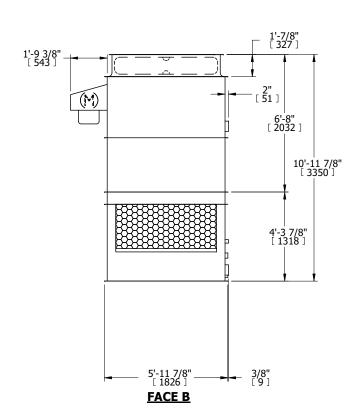
- 1. (M)- FAN MOTOR LOCATION
- 2. HEAVIEST SECTION IS UPPER SECTION
- 3. MPT DENOTES MALE PIPE THREAD
 FPT DENOTES FEMALE PIPE THREAD
 BFW DENOTES BEVELED FOR WELDING
 GVD DENOTES GROOVED
 FLG DENOTES FLANGE
- 4. +UNIT WEIGHT DOES NOT INCLUDE ACCESSORIES (SEE ACCESSORY DRAWINGS)
- 5. MAKE-UP WATER PRESSURE 20 psi MIN [137 kPa], 50 psi MAX [344 kPa]
- 3/4" [19MM] DIA. MOUNTING HOLES. REFER TO RECOMMENDED STEEL SUPPORT DRAWING
- 7. DIMENSIONS LISTED AS FOLLOWS: ENGLISH FT-IN [METRIC] [mm]

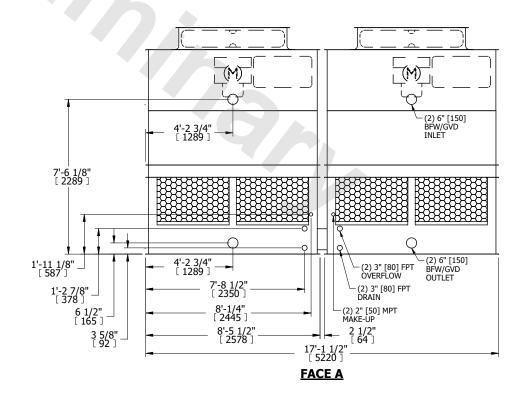




FACE D

FACE A





SHIPPING WEIGHT 6280 lbs+ [2850] kg+ OPERATING WEIGHT 10360 lbs+ [4700] kg+ HEAVIEST SECTION WEIGHT 1990 lbs+ [905] kg+ NO. OF SHIPPING SECTIONS 4 DRAWN BY: JLG