UNIT	JNIT COOLING TOWER	
MODEL #	AT 224-3K18	SCALE NTS

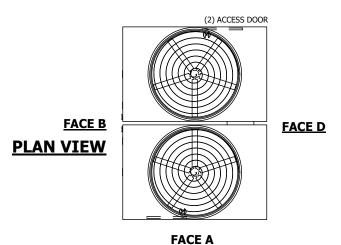
EVAPCO, INC. Evapeo

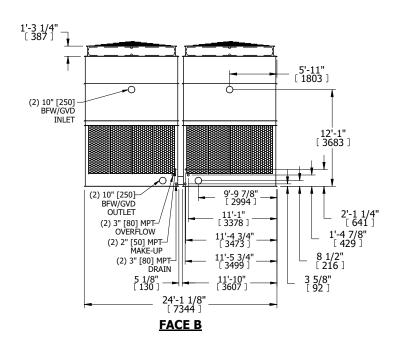
DWG. # T3241836-DRF-ST REV. SERIAL # DATE 8/17/2025

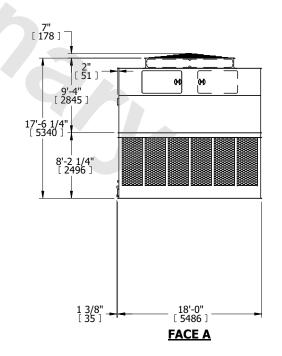
NOTES:

- 1. (M)- FAN MOTOR LOCATION
- 2. HEAVIEST SECTION IS UPPER SECTION
- 3. MPT DENOTES MALE PIPE THREAD FPT DENOTES FEMALE PIPE THREAD BFW DENOTES BEVELED FOR WELDING GVD DENOTES GROOVED FLG DENOTES FLANGE
- 4. +UNIT WEIGHT DOES NOT INCLUDE ACCESSORIES (SEE ACCESSORY DRAWINGS)
- 5. MAKE-UP WATER PRESSURE 20 psi MIN [137 kPa], 50 psi MAX [344 kPa]
- 6. 3/4" [19MM] DIA. MOUNTING HOLES.
 REFER TO RECOMMENDED STEEL SUPPORT
 DRAWING
- 7. DIMENSIONS LISTED AS FOLLOWS: ENGLISH FT-IN [METRIC] [mm]

FACE C







 SHIPPING WEIGHT
 23840 lbs+ [10815] kg+
 OPERATING WEIGHT
 42380 lbs+ [19225] kg+
 HEAVIEST SECTION WEIGHT
 7540 lbs+ [3425] kg+
 NO. OF SHIPPING SECTIONS WEIGHT
 4
 DRAWN BY: KDS