UNIT	COOLING TOWER		
MODEL #	AT 110-4J12	SCALE NTS	

EVAPCO, INC. Evapeo

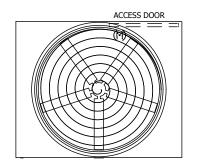
WG. #	T3TM1248-DRD-ST	REV
ERIAL #		DATE 8/2/2025

NOTES:

- 1. (M)- FAN MOTOR LOCATION
- 2. HÉAVIEST SECTION IS UPPER SECTION
- 3. MPT DENOTES MALE PIPE THREAD
 FPT DENOTES FEMALE PIPE THREAD
 BFW DENOTES BEVELED FOR WELDING
 GVD DENOTES GROOVED
 FLG DENOTES FLANGE
- 4. +UNIT WEIGHT DOES NOT INCLUDE ACCESSORIES (SEE ACCESSORY DRAWINGS)
- 5. MAKE-UP WATER PRESSURE 20 psi MIN [137 kPa], 50 psi MAX [344 kPa]
- 6. 3/4" [19MM] DIA. MOUNTING HOLES. REFER TO RECOMENDED STEEL SUPPORT DRAWING.
- 7. DIMENSIONS LISTED AS FOLLOWS: ENGLISH FT-IN

[METRIC] [mm]

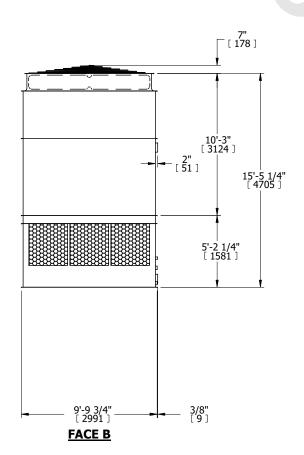
FACE B
PLAN VIEW

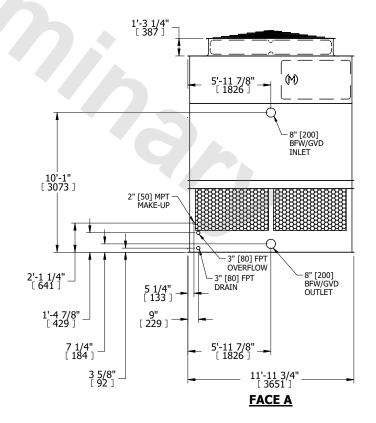


FACE C

FACE D

FACE A





SHIPPING WEIGHT 7590 lbs+ [3445] kg+ OPERATING WEIGHT 12550 lbs+ [5695] kg+ HEAVIEST SECTION WEIGHT 5170 lbs+ [2350] kg+ NO. OF SHIPPING SECTIONS 2 DRAWN BY: JLG