UNIT	COOLING TOWER			
MODEL #	AT 112-2N18	SCALE NTS		

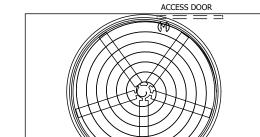
EVAPCO, INC. Evapeo

OWG. #	T3121824-DRE-ST	REV.	-
ERIAL #		DATE	8/8/2025

NOTES:

- 1. (M)- FAN MOTOR LOCATION
- 2. HÉAVIEST SECTION IS UPPER SECTION
- 3. MPT DENOTES MALE PIPE THREAD FPT DENOTES FEMALE PIPE THREAD BFW DENOTES BEVELED FOR WELDING GVD DENOTES GROOVED FLG DENOTES FLANGE
- 4. +UNIT WEIGHT DOES NOT INCLUDE ACCESSORIES (SEE ACCESSORY DRAWINGS)
- 5. MAKE-UP WATER PRESSURE 20 psi MIN [137 kPa], 50 psi MAX [344 kPa]
- 6. 3/4" [19MM] DIA. MOUNTING HOLES. REFER TO RECOMMENDED STEEL SUPPORT DRAWING
- 7. DIMENSIONS LISTED AS FOLLOWS: ENGLISH FT-IN [METRIC] [mm]

FACE C

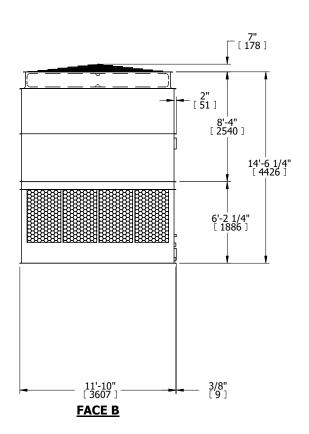


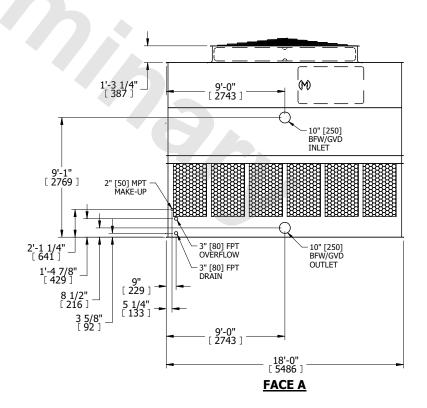
FACE D

<u>PLAN VIEW</u>

FACE B

FACE A





SHIPPING WEIGHT 11080 lbs+ [5030] kg+ OPERATING WEIGHT 20350 lbs+ [9235] kg+ HEAVIEST SECTION WEIGHT 7180 lbs+ [3260] kg+ NO. OF SHIPPING SECTIONS 2 DRAWN BY: KDS