UNIT	COOLING TOWER	
MODEL #	AT 19-3G9	SCALE NTS

EVAPCO, INC. Evapeo

DWG. # T3090936-DRD-ST REV. SERIAL # DATE 9/12/2025

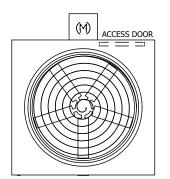
NOTES:

- 1. (M)- FAN MOTOR LOCATION
- 2. HEAVIEST SECTION IS UPPER SECTION
- 3. MPT DENOTES MALE PIPE THREAD FPT DENOTES FEMALE PIPE THREAD BFW DENOTES BEVELED FOR WELDING GVD DENOTES GROOVED FLG DENOTES FLANGE
- 4. +UNIT WEIGHT DOES NOT INCLUDE ACCESSORIES (SEE ACCESSORY DRAWINGS)
- 5. MAKE-UP WATER PRESSURE
- 20 psi MIN [137 kPa], 50 psi MAX [344 kPa] 6. 3/4" [19MM] DIA. MOUNTING HOLES. REFER TO
- RECOMENDED STEEL SUPPORT DRAWING.
 7. DIMENSIONS LISTED AS FOLLOWS:

ENGLISH FT-IN [METRIC] [mm]

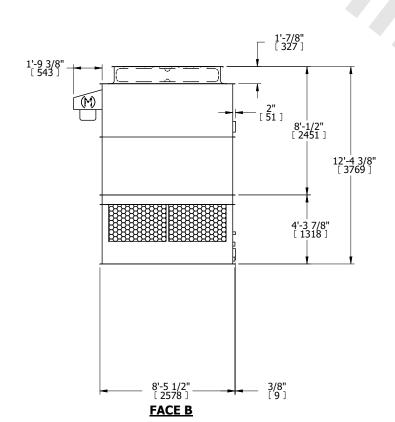
FACE C

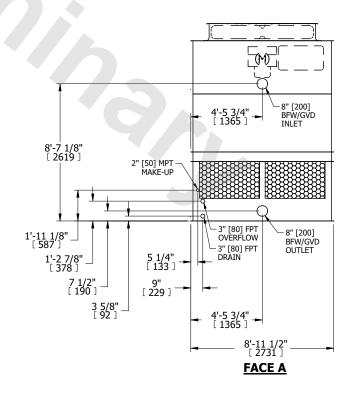
FACE B
PLAN VIEW



FACE D

FACE A





SHIPPING WEIGHT

4380 lbs+ [1990] kg+

OPERATING WEIGHT

7220 lbs+ [3275] kg+

HEAVIEST SECTION WEIGHT

2940 lbs+ [1335] kg+

NO. OF SHIPPING SECTIONS

DRAWN BY: JLG