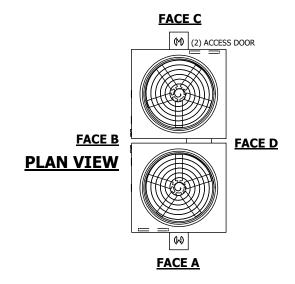
UNIT COOLING TOWER		WER
MODEL #	AT 217-4H9	SCALE NTS

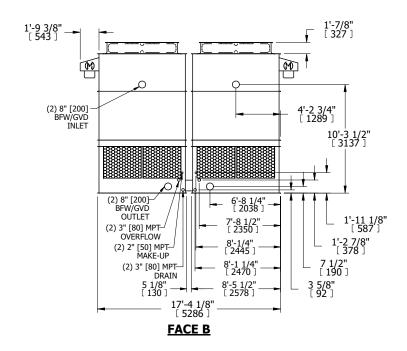
EVAPCO, INC. Evapeo

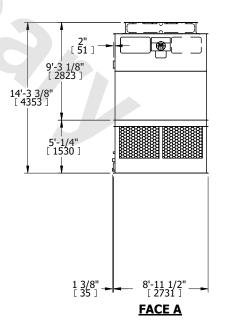
DWG. # T3170948-DRG-ST REV. SERIAL # DATE 7/20/2025

NOTES:

- 1. (M)- FAN MOTOR LOCATION
- 2. HÉAVIEST SECTION IS UPPER SECTION
- 3. MPT DENOTES MALE PIPE THREAD FPT DENOTES FEMALE PIPE THREAD BFW DENOTES BEVELED FOR WELDING GVD DENOTES GROOVED FLG DENOTES FLANGE
- 4. +UNIT WEIGHT DOES NOT INCLUDE ACCESSORIES (SEE ACCESSORY DRAWINGS)
- 5. MAKE-UP WATER PRESSURE 20 psi MIN [137 kPa], 50 psi MAX [344 kPa]
- 6. 3/4" [19MM] DIA. MOUNTING HOLES. REFER TO RECOMMENDED STEEL SUPPORT DRAWING
- 7. DIMENSIONS LISTED AS FOLLOWS: ENGLISH FT-IN [METRIC] [mm]







 SHIPPING WEIGHT
 9660 lbs+ [4385] kg+
 OPERATING WEIGHT
 15340 lbs+ [6960] kg+
 HEAVIEST SECTION WEIGHT
 3290 lbs+ [1495] kg+
 NO. OF SHIPPING SECTIONS WEIGHT
 4
 DRAWN BY: KDS