UNIT **COOLING TOWER** SCALE NTS MODEL # AT 224-2M20

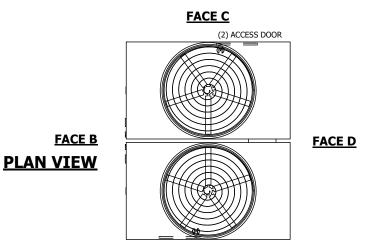
EVAPCO, INC. Evapco

DWG. # REV. T3242024-DRC-ST DATE 8/17/2025 SERIAL #

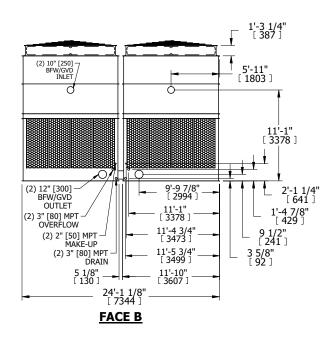
NOTES:

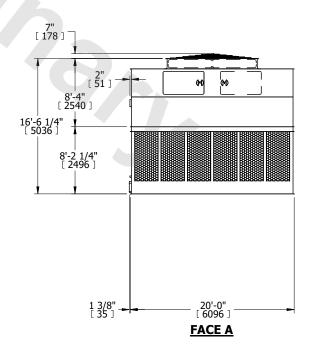
- 1. (M)- FAN MOTOR LOCATION
- 2. HÉAVIEST SECTION IS UPPER SECTION
- 3. MPT DENOTES MALE PIPE THREAD FPT DENOTES FEMALE PIPE THREAD BFW DENOTES BEVELED FOR WELDING **GVD DENOTES GROOVED** FLG DENOTES FLANGE
- 4. +UNIT WEIGHT DOES NOT INCLUDE ACCESSORIES (SEE ACCESSORY DRAWINGS)
- 5. MAKE-UP WATER PRESSURE 20 psi MIN [137 kPa], 50 psi MAX [344 kPa]
- 6. 3/4" [19MM] DIA. MOUNTING HOLES. REFER TO RECOMENDED STEEL SUPPORT DRAWING.
- 7. DIMENSIONS LISTED AS FOLLOWS: **ENGLISH FT-IN** [METRIC] [mm]











DRAWN BY: BLL NO. OF SHIPPING SECTIONS **SHIPPING** OPERATING HEAVIEST SECTION 23980 lbs+ [10880] kg+ 44780 lbs+ [20315] kg+ 7370 lbs+ [3345] kg+ WEIGHT WEIGHT WEIGHT