UNIT	COOLING TOWER	
MODEL #	AT 29-3G18	SCALE NTS

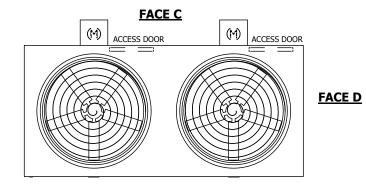
EVAPCO, INC.

NOTES:

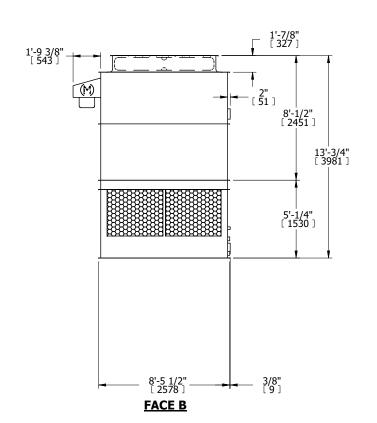
- 1. (M)- FAN MOTOR LOCATION
- 2. HÉAVIEST SECTION IS UPPER SECTION
- 3. MPT DENOTES MALE PIPE THREAD FPT DENOTES FEMALE PIPE THREAD BFW DENOTES BEVELED FOR WELDING GVD DENOTES GROOVED.
- GVD DENOTES GROOVED FLG DENOTES FLANGE
- 4. +UNIT WEIGHT DOES NOT INCLUDE ACCESSORIES (SEE ACCESSORY DRAWINGS)
- 5. MAKE-UP WATER PRESSURE 20 psi MIN [137 kPa], 50 psi MAX [344 kPa]
- 6. 3/4" [19MM] DIA. MOUNTING HOLES. REFER TO RECOMENDED STEEL SUPPORT DRAWING.
- 7. DIMENSIONS LISTED AS FOLLOWS: ENGLISH FT-IN

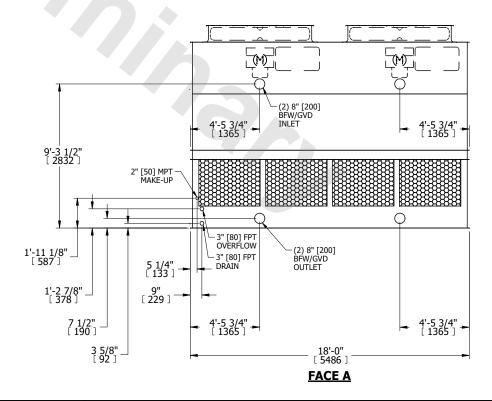
[METRIC] [mm]

FACE B
PLAN VIEW



FACE A





SHIPPING WEIGHT 8640 lbs+ [3920] kg+ OPERATING WEIGHT

14530 lbs+ [6595] kg+

HEAVIEST SECTION WEIGHT

5820 lbs+ [2640] kg+

NO. OF SHIPPING SECTIONS

DRAWN BY: JLG