| UNIT | COOLING TOWER | |
|---------|---------------|-----------|
| MODEL # | AT 27-4I36 | SCALE NTS |

EVAPCO, INC. Evapeo

DWG. # CT4C073648-DRA-ST SERIAL #

DATE 8/24/2025

REV.

DRAWN BY: MBG

NO. OF SHIPPING SECTIONS

NOTES:

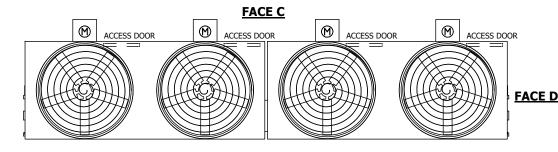
SHIPPING

WEIGHT

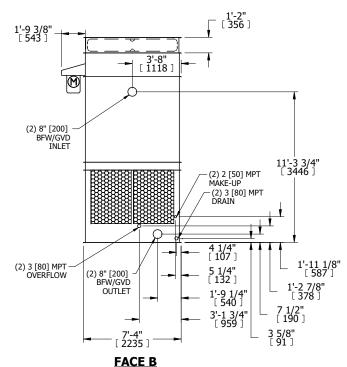
1. (M)- FAN MOTOR LOCATION

- 2. HEAVIEST SECTION IS FAN/CASING SECTION
- 3. MPT DENOTES MALE PIPE THREAD FPT DENOTES FEMALE PIPE THREAD BFW DENOTES BEVELED FOR WELDING GVD DENOTES GROOVED FLG DENOTES FLANGE
- 4. +UNIT WEIGHT DOES NOT INCLUDE ACCESSORIES (SEE ACCESSORY DRAWINGS)
- 5. 3/4" [19MM] DIA. MOUNTING HOLES. REFER TO RECOMMENDED STEEL SUPPORT DRAWING
- 6. DIMENSIONS LISTED AS FOLLOWS: ENGLISH FT-IN [METRIC] [mm]
- 7. MAKE-UP WATER PRESSURE 20 psi MIN [137 kPa], 50 psi MAX [344 kPa]

FACE B
PLAN VIEW



FACE A

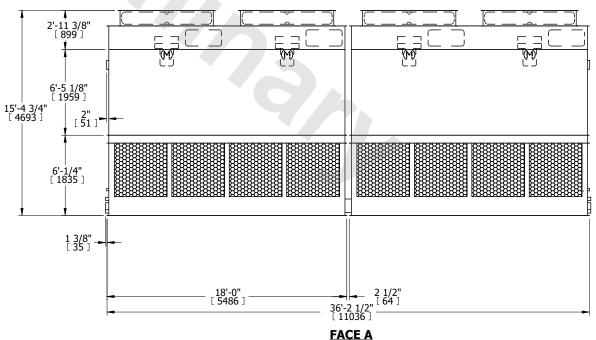


17260 lbs+ [7830] kg+

OPERATING

WEIGHT

24860 lbs+ [11280] kg+



5890 lbs+ [2675] kg+

HEAVIEST SECTION

WEIGHT