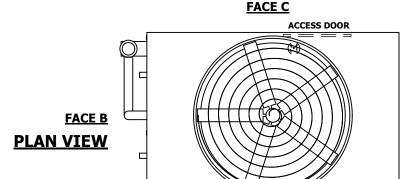
UNIT CLOSED CIRCUIT COOLER		COOLER
MODEL #	ATWB 12-4M18	SCALE NTS

EVAPCO, INC. EVAPCO

DWG. # WB3121808-DRC-ST REV. SERIAL # DATE 9/12/2025

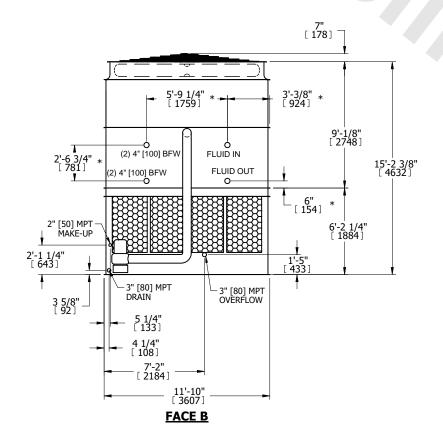
NOTES:

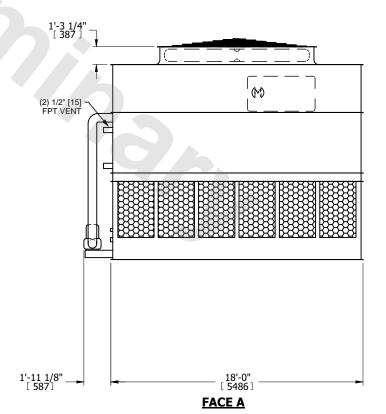
- 1. (M)- FAN MOTOR LOCATION
- 2. HEAVIEST SECTION IS UPPER SECTION
- 3. MPT DENOTES MALE PIPE THREAD
 FPT DENOTES FEMALE PIPE THREAD
 BFW DENOTES BEVELED FOR WELDING
 GVD DENOTES GROOVED
 FLG DENOTES FLANGE
 PE DENOTES PLAIN END
- 4. +UNIT WEIGHT DOES NOT INCLUDE ACCESSORIES (SEE ACCESSORY DRAWINGS)
- 5. MAKE-UP WATER PRESSURE 20 psi MIN [137 kPa], 50 psi MAX [344 kPa]
- 6. *-APPROXIMATE DIMENSIONS DO NOT USE FOR PRE-FABRICATION OF CONNECTING PIPING
- 7. 3/4" [19mm] DIA. MOUNTING HOLES. REFER TO RECOMMENDED STEEL SUPPORT DRAWING.
- 8. DIMENSIONS LISTED AS FOLLOWS: ENGLISH FT-IN METRIC [mm]



FACE D

FACE A





SHIPPING WEIGHT

23770 lbs+ [10785] kg+

OPERATING WEIGHT

37940 lbs+ [17210] kg+

HEAVIEST SECTION WEIGHT

19850 lbs+ [9005] kg+

NO. OF SHIPPING SECTIONS

DRAWN BY: