UNIT	CLOSED CIRCUIT COOLER	
MODEL #	ATWB 24-4K12	SCALE NTS
NOTES:		<u> </u>

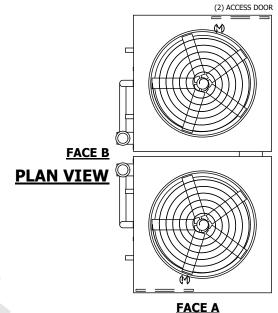


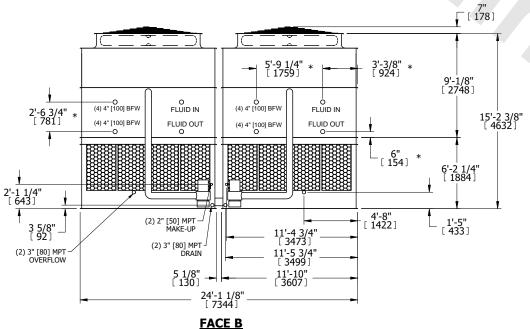
DWG. # REV. WB3241208-DRD-ST DATE 9/14/2025 SERIAL #

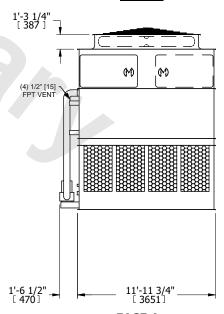
FACE D

- 1. (M)- FAN MOTOR LOCATION
- 2. HÉAVIEST SECTION IS UPPER SECTION
- 3. MPT DENOTES MALE PIPE THREAD FPT DENOTES FEMALE PIPE THREAD BFW DENOTES BEVELED FOR WELDING **GVD DENOTES GROOVED** FLG DENOTES FLANGE PE DENOTES PLAIN END
- 4. +UNIT WEIGHT DOES NOT INCLUDE ACCESSORIES (SEE ACCESSORY DRAWINGS)
- 5. MAKE-UP WATER PRESSURE 20 psi MIN [137 kPa], 50 psi MAX [344 kPa]
- 6. *-APPROXIMATE DIMENSIONS DO NOT USE FOR PRE-FABRICATION OF CONNECTING
- 7. 3/4" [19mm] DIA. MOUNTING HOLES. REFER TO RECOMMENDED STEEL SUPPORT DRAWING.
- 8. DIMENSIONS LISTED AS FOLLOWS: **ENGLISH FT-IN** METRIC [mm]









FACE A

SHIPPING 33240 lbs+ [15080] kg+ WEIGHT

OPERATING WEIGHT

52120 lbs+ [23645] kg+

HEAVIEST SECTION WEIGHT

13910 lbs+ [6310] kg+

NO. OF SHIPPING SECTIONS

DRAWN BY: SLR