UNIT	CLOSED CIRCUIT COOLER	
MODEL #	ATWB 10-5K12	SCALE NTS

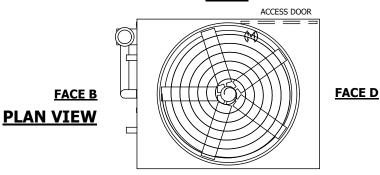
EVAPCO, INC. Evapeo

DWG. # REV. WB3TM1210-DRC-ST DATE 8/26/2025 SERIAL #

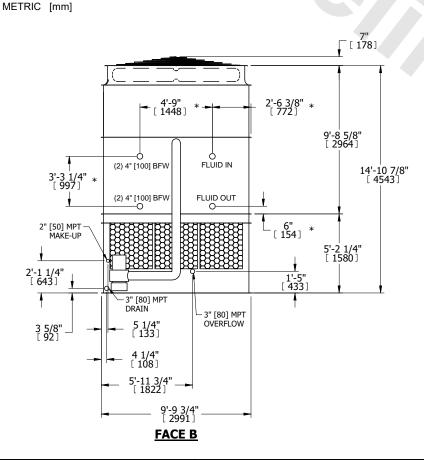
- 1. (M)- FAN MOTOR LOCATION
- 2. HEAVIEST SECTION IS UPPER SECTION
- 3. MPT DENOTES MALE PIPE THREAD FPT DENOTES FEMALE PIPE THREAD BFW DENOTES BEVELED FOR WELDING **GVD DENOTES GROOVED** FLG DENOTES FLANGE PE DENOTES PLAIN END
- 4. +UNIT WEIGHT DOES NOT INCLUDE ACCESSORIES (SEE ACCESSORY DRAWINGS)
- 5. MAKE-UP WATER PRESSURE 20 psi MIN [137 kPa], 50 psi MAX [344 kPa]
- 6. \*-APPROXIMATE DIMENSIONS DO NOT USE FOR PRE-FABRICATION OF CONNECTING
- 7. 3/4" [19mm] DIA. MOUNTING HOLES. REFER TO RECOMMENDED STEEL SUPPORT DRAWING.

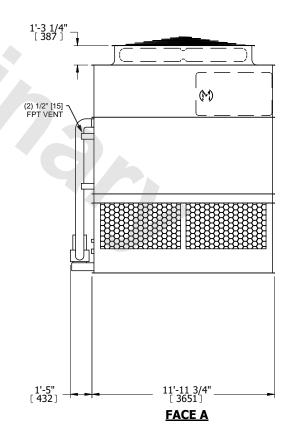
8. DIMENSIONS LISTED AS FOLLOWS: **ENGLISH FT-IN** 

## **FACE C**



**FACE A** 





**SHIPPING** 16240 lbs+ [7370] kg+ WEIGHT

OPERATING WEIGHT

25070 lbs+ [11375] kg+

HEAVIEST SECTION WEIGHT

13690 lbs+ [6210] kg+

NO. OF SHIPPING SECTIONS

DRAWN BY: SLR