UNIT	CLOSED CIRCUIT COOLER	
MODEL #	ATWB 10-7L12	SCALE NTS

EVAPCO, INC. Evapeo

DWG. # WB3TM1214-DRC-ST REV. SERIAL # DATE 9/6/2025

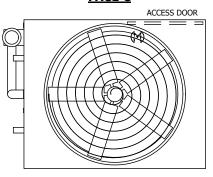
NOTES:

- 1. (M)- FAN MOTOR LOCATION
- 2. HEAVIEST SECTION IS UPPER SECTION
- 3. MPT DENOTES MALE PIPE THREAD
 FPT DENOTES FEMALE PIPE THREAD
 BFW DENOTES BEVELED FOR WELDING
 GVD DENOTES GROOVED
 FLG DENOTES FLANGE
 PE DENOTES PLAIN END
- 4. +UNIT WEIGHT DOES NOT INCLUDE ACCESSORIES (SEE ACCESSORY DRAWINGS)
- 5. MAKE-UP WATER PRESSURE 20 psi MIN [137 kPa], 50 psi MAX [344 kPa]
- 6. *-APPROXIMATE DIMENSIONS DO NOT USE FOR PRE-FABRICATION OF CONNECTING PIPING
- 7. 3/4" [19mm] DIA. MOUNTING HOLES. REFER TO RECOMMENDED STEEL SUPPORT DRAWING.
- 8. DIMENSIONS LISTED AS FOLLOWS:

ENGLISH FT-IN METRIC [mm]

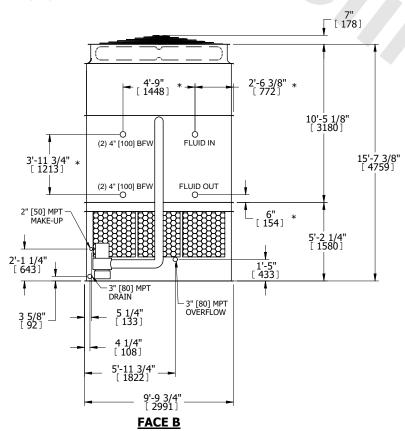


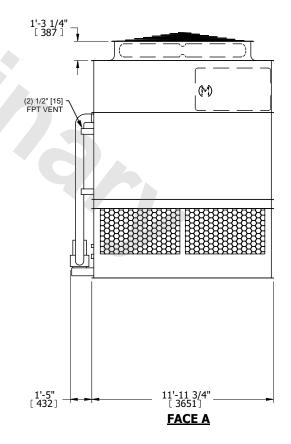
FACE B PLAN VIEW



FACE D

FACE A





SHIPPING WEIGHT 20430 lbs+ [9270] kg+ OPERATING WEIGHT

30570 lbs+ [13870] kg+

HEAVIEST SECTION WEIGHT

17880 lbs+ [8115] kg+

NO. OF SHIPPING SECTIONS

DRAWN BY: