UNIT **CLOSED CIRCUIT COOLER** MODEL # NTS ATWB 20-3J12

EVAPCO, INC. Evapeo

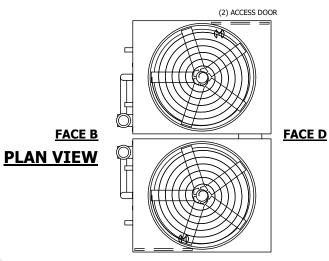


DWG. # REV. WB36M1206-DRC-ST DATE 7/13/2025 SERIAL #

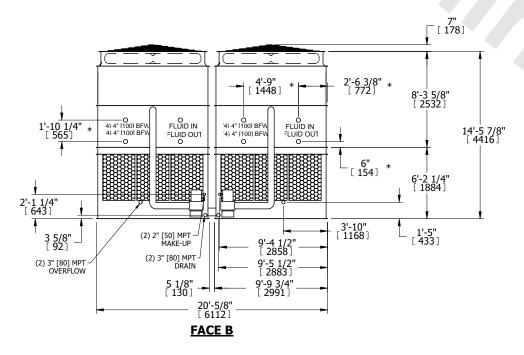
NOTES:

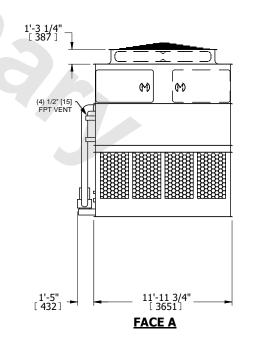
- 1. (M)- FAN MOTOR LOCATION
- 2. HEAVIEST SECTION IS UPPER SECTION
- 3. MPT DENOTES MALE PIPE THREAD FPT DENOTES FEMALE PIPE THREAD BFW DENOTES BEVELED FOR WELDING **GVD DENOTES GROOVED** FLG DENOTES FLANGE PE DENOTES PLAIN END
- 4. +UNIT WEIGHT DOES NOT INCLUDE ACCESSORIES (SEE ACCESSORY DRAWINGS)
- 5. MAKE-UP WATER PRESSURE 20 psi MIN [137 kPa], 50 psi MAX [344 kPa]
- 6. *-APPROXIMATE DIMENSIONS DO NOT USE FOR PRE-FABRICATION OF CONNECTING
- 7. 3/4" [19mm] DIA. MOUNTING HOLES. REFER TO RECOMMENDED STEEL SUPPORT DRAWING.
- 8. DIMENSIONS LISTED AS FOLLOWS: **ENGLISH FT-IN** METRIC [mm]

FACE C



FACE A





SHIPPING 25060 lbs+ [11370] kg+ WEIGHT

OPERATING WEIGHT

40080 lbs+ [18180] kg+

HEAVIEST SECTION WEIGHT

9970 lbs+ [4525] kg+

NO. OF SHIPPING SECTIONS

DRAWN BY: SLR