UNIT	CLOSED CIRCUIT COOLER	
MODEL #	ATWB 20-6M36	SCALE NTS
NOTES: 1. (M)- FA	IN MOTOR LOCATION	

EVAPCO, INC. Evapco

HEAVIEST SECTION

WEIGHT

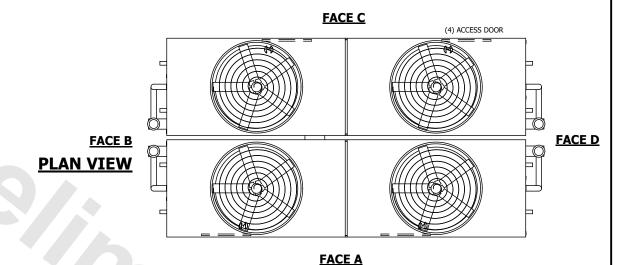
DWG. # WB36M3612-DRC-ST REV. SERIAL # DATE 9/16/2025

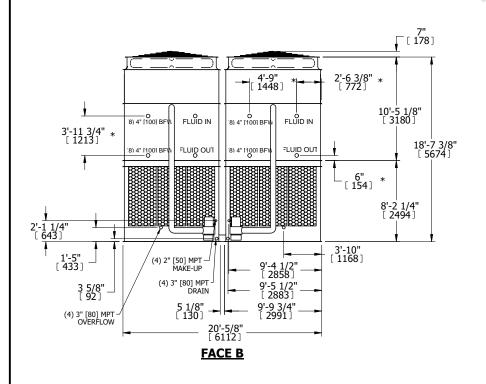
DRAWN BY:

- 2. HÉAVIEST SECTION IS UPPER SECTION
- 3. MPT DENOTES MALE PIPE THREAD
 FPT DENOTES FEMALE PIPE THREAD
 BFW DENOTES BEVELED FOR WELDING
 GVD DENOTES GROOVED
 FLG DENOTES FLANGE
 PE DENOTES PLAIN END
- 4. +UNIT WEIGHT DOES NOT INCLUDE ACCESSORIES (SEE ACCESSORY DRAWINGS)
- 5. MAKE-UP WATER PRESSURE 20 psi MIN [137 kPa], 50 psi MAX [344 kPa]
- 6. *-APPROXIMATE DIMENSIONS DO NOT USE FOR PRE-FABRICATION OF CONNECTING PIPING
- 7. 3/4" [19mm] DIA. MOUNTING HOLES. REFER TO RECOMMENDED STEEL SUPPORT DRAWING.
- 8. DIMENSIONS LISTED AS FOLLOWS: ENGLISH FT-IN METRIC [mm]

SHIPPING

WEIGHT



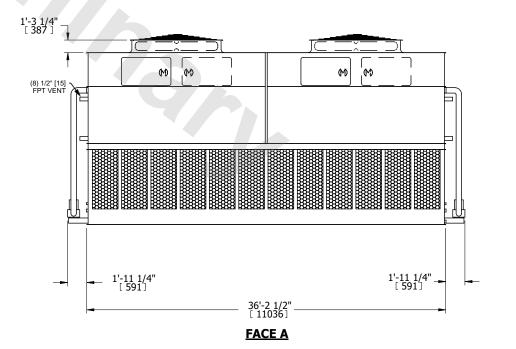


105720 lbs+ [47955] kg+

OPERATING

WEIGHT

163080 lbs+ [73975] kg+



22610 lbs+ [10260] kg+

NO. OF SHIPPING SECTIONS