UNIT	CLOSED CIRCUIT COOLER	
MODEL #	ATWB 4-5F9-Z	SCALE NTS

EVAPCO, INC. evapco

DWG. # REV. WB3040910-DRE-SF DATE 8/26/2025 SERIAL #

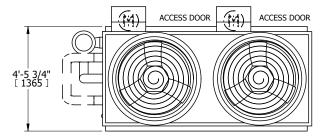
FACE D

NOTES:

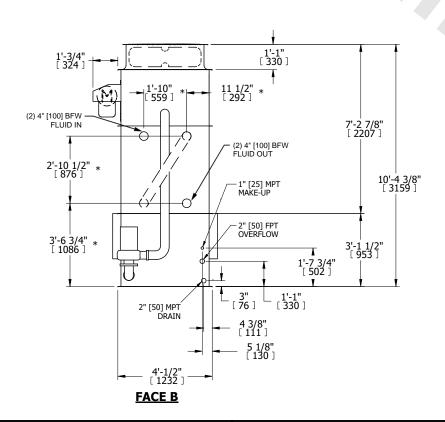
- 1. (M)- FAN MOTOR LOCATION
- 2. HÉAVIEST SECTION IS UPPER SECTION
- 3. MPT DENOTES MALE PIPE THREAD FPT DENOTES FEMALE PIPE THREAD BFW DENOTES BEVELED FOR WELDING **GVD DENOTES GROOVED** FLG DENOTES FLANGE PE DENOTES PLAIN END
- 4. +UNIT WEIGHT DOES NOT INCLUDE ACCESSORIES (SEE ACCESSORY DRAWINGS)
- 5. MAKE-UP WATER PRESSURE 20 psi MIN [137 kPa], 50 psi MAX [344 kPa]
- 6. *-APPROXIMATE DIMENSIONS DO NOT USE FOR PRE-FABRICATION OF CONNECTING
- 7. SERIES FLOW PIPING AND AUX. CROSSOVER DRAIN BY OTHERS.
- 8. 3/4" [19MM] DIA. MOUNTING HOLES. REFER TO RECOMMENDED STEEL SUPPORT DRAWING.
- 9. DIMENSIONS LISTED AS FOLLOWS: **ENGLISH FT-IN** [METRIC] MM

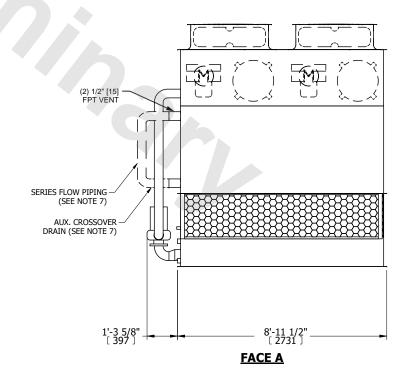
FACE C

FACE B PLAN VIEW



FACE A





DRAWN BY: NO. OF SHIPPING SECTIONS

SHIPPING 5250 lbs+ [2385] kg+ WEIGHT

OPERATING WEIGHT

7840 lbs+ [3560] kg+

HEAVIEST SECTION WEIGHT

4580 lbs+ [2080] kg+