UNIT	CLOSED CIRCUIT COOLER	
MODEL #	ATWB 4-3E12-Z	SCALE NTS

EVAPCO, INC. Evapco

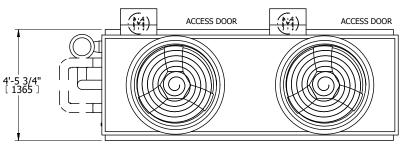
DWG. # WB3041206-DRE-SF REV. SERIAL # DATE 8/27/2025

NOTES:

- 1. (M)- FAN MOTOR LOCATION
- 2. HÉAVIEST SECTION IS UPPER SECTION
- 2. HEAVIED SECTION IS OF ENGLETICM
 3. MPT DENOTES MALE PIPE THREAD
 FPT DENOTES FEMALE PIPE THREAD
 BFW DENOTES BEVELED FOR WELDING
 GVD DENOTES GROOVED
 FLG DENOTES FLANGE
 PE DENOTES PLAIN END
 4. HINIT WEIGHT DOES NOT INCLUDE
- 4. +UNIT WEIGHT DOES NOT INCLUDE ACCESSORIES (SEE ACCESSORY DRAWINGS)
- 5. MAKE-UP WATER PRESSURE 20 psi MIN [137 kPa], 50 psi MAX [344 kPa]
- 6. *-APPROXIMATE DIMENSIONS DO NOT USE FOR PRE-FABRICATION OF CONNECTING PIPING
- 7. SERIES FLOW PIPING AND AUX. CROSSOVER DRAIN BY OTHERS.
- 8. 3/4" [19MM] DIA. MOUNTING HOLES. REFER TO RECOMMENDED STEEL SUPPORT DRAWING.
- 9. DIMENSIONS LISTED AS FOLLOWS: ENGLISH FT-IN [METRIC] MM

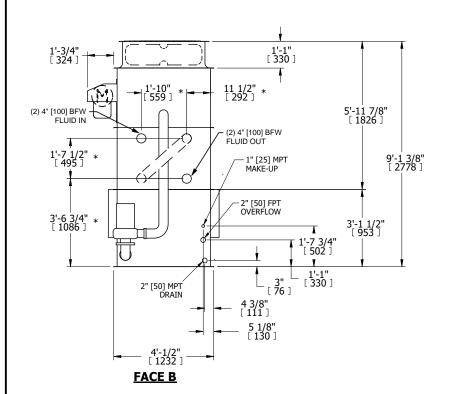
FACE C

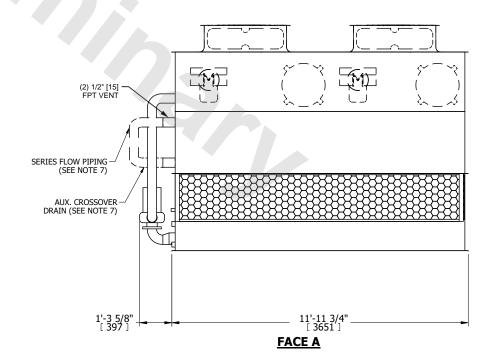
FACE B
PLAN VIEW



FACE D

FACE A





OPERATING WEIGHT

7790 lbs+ [3535] kg+

HEAVIEST SECTION WEIGHT

4070 lbs+ [1850] kg+

NO. OF SHIPPING SECTIONS

DRAWN BY: