UNIT	CLOSED CIRCUIT COOLER	
MODEL #	ATWB 9-3H11-Z	SCALE NTS



DWG. # WB3091106-DRC-SF SERIAL #

DATE 8/24/2025

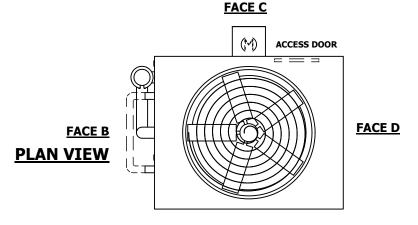
REV.

NOTES:

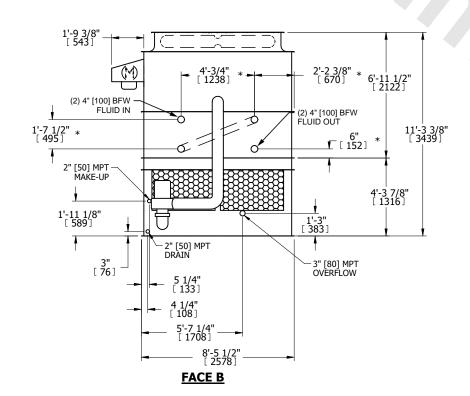
- 1. (M) FAN MOTOR LOCATION
- 2. HÉAVIEST SECTION IS UPPER SECTION
- 3. MPT DENOTES MALE PIPE THREAD FPT DENOTES FEMALE PIPE THREAD BFW DENOTES BEVELED FOR WELDING GVD DENOTES GROOVED FLG DENOTES FLANGE PE DENOTES PLAIN END
- 4. + UNIT WEIGHT DOES NOT INCLUDE ACCESSORIES (SEE SEPARATE DRAWINGS FOR ACCESSORIES)
- 5. MAKE-UP WATER PRESSURE
- 20 psi MIN [137 kPa], 50 psi MAX [344 kPa] 6. * - APPROXIMATE DIMENSIONS DO NOT USE FOR PRE-FABRICATION OF CONNECTING PIPING
- 7. SERIES FLOW PIPING AND AUX. CROSSOVER DRAIN BY OTHERS
- 8. 3/4" [19MM] DIA. MOUNTING HOLES. REFER TO RECOMMENDED STEEL SUPPORT DRAWING.
- 9. DIMENSIONS LISTED AS FOLLOWS:

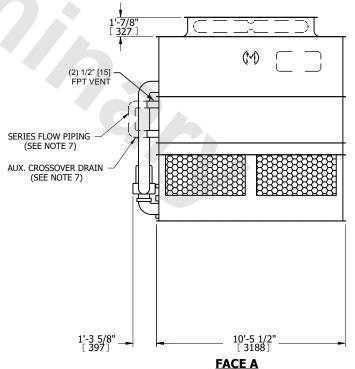
ENGLISH FT-IN METRIC [mm]





FACE A





SHIPPING 9230 lbs+ [4190] kg+ WEIGHT

OPERATING WEIGHT

13910 lbs+ [6310] kg+

HEAVIEST SECTION WEIGHT

7590 lbs+ [3445] kg+

NO. OF SHIPPING SECTIONS

DRAWN BY: JLG