UNIT CLOSED CIRCUIT COOLER

MODEL # ATWB 9-7K11-Z SCALE NTS

EVAPCO, INC. Evapco

DWG. #

WB3091114-DRC-SF

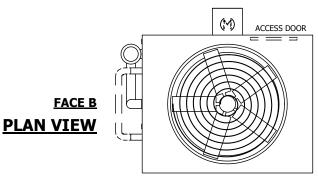
DATE 8/23/2025

REV.

NOTES:

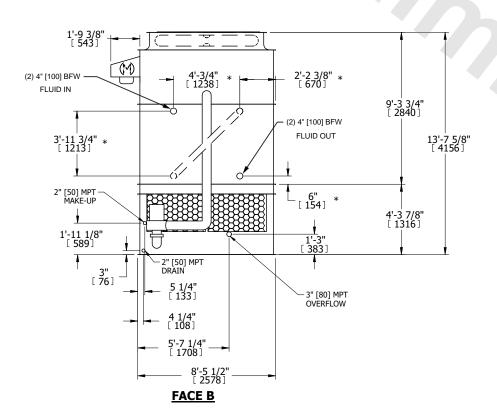
- 1. (M)- FAN MOTOR LOCATION
- 2. HEAVIEST SECTION IS UPPER SECTION
- 3. MPT DENOTES MALE PIPE THREAD
 FPT DENOTES FEMALE PIPE THREAD
 BFW DENOTES BEVELED FOR WELDING
 GVD DENOTES GROOVED
 FLG DENOTES FLANGE
 PE DENOTES PLAIN END
- 4. +UNIT WEIGHT DOES NOT INCLUDE ACCESSORIES (SEE ACCESSORY DRAWINGS)
- 5. MAKE-UP WATER PRESSURE 20 psi MIN [137 kPa], 50 psi MAX [344 kPa]
- 6. *-APPROXIMATE DIMENSIONS DO NOT USE FOR PRE-FABRICATION OF CONNECTING PIPING
- 7. SERIES FLOW PIPING AND AUX. CROSSOVER DRAIN BY OTHERS.
- 8. 3/4" [19MM] DIA. MOUNTING HOLES. REFER TO RECOMMENDED STEEL SUPPORT DRAWING.
- 9. DIMENSIONS LISTED AS FOLLOWS: ENGLISH FT-IN METRIC [mm]

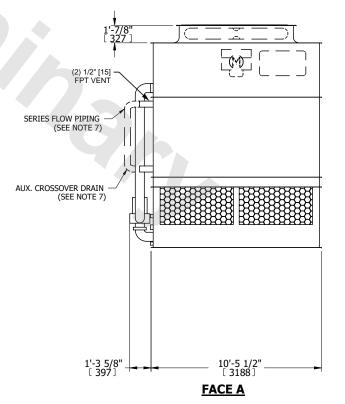




FACE D

FACE A





SHIPPING WEIGHT

15450 lbs+ [7010] kg+

OPERATING WEIGHT

22090 lbs+ [10020] kg+

HEAVIEST SECTION WEIGHT

13810 lbs+ [6265] kg+

NO. OF SHIPPING SECTIONS

DRAWN BY: JLG