UNIT	CLOSED CIRCUIT COOLER	
MODEL #	ATWB 9-5J18-Z	SCALE NTS



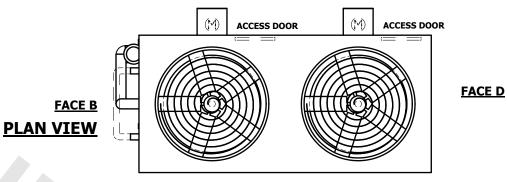
DWG. # WB3091810-DRC-SF REV. SERIAL # DATE 8/27/2025

## NOTES:

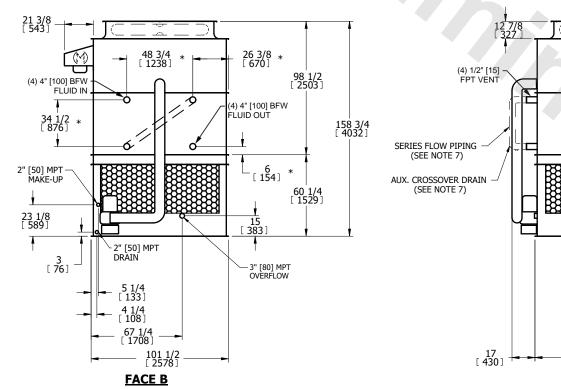
- 1. (M) FAN MOTOR LOCATION
- 2. HEAVIEST SECTION IS UPPER SECTION
- 3. MPT DENOTES MALE PIPE THREAD FPT DENOTES FEMALE PIPE THREAD BFW DENOTES BEVELED FOR WELDING GVD DENOTES GROOVED FLG DENOTES FLANGE PE DENOTES PLAIN END
- 4. + UNIT WEIGHT DOES NOT INCLUDE ACCESSORIES (SEE SEPARATE DRAWINGS FOR ACCESSORIES)
- 5. MAKE-UP WATER PRESSURE
- 20 psi MIN [137 kPa], 50 psi MAX [344 kPa] 6. \* - APPROXIMATE DIMENSIONS DO NOT USE FOR PRE-FABRICATION OF CONNECTING PIPING
- 7. SERIES FLOW PIPING AND AUX. CROSSOVER DRAIN BY OTHERS
- 8. 3/4" [19MM] DIA. MOUNTING HOLES. REFER TO RECOMMENDED STEEL SUPPORT DRAWING.
- 9. DIMENSIONS LISTED AS FOLLOWS:

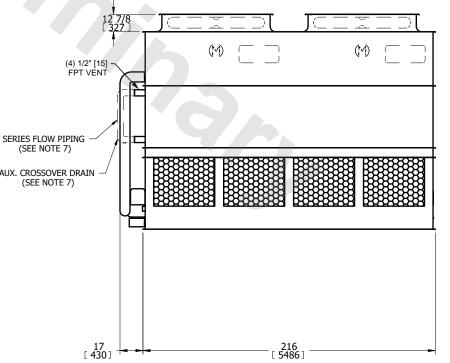
ENGLISH FT-IN METRIC [mm]

## FACE C









**FACE A** 

SHIPPING WEIGHT 20200 lbs+ [9165] kg+ OPERATING WEIGHT 30060 lbs+ [13635] kg+ HEAVIEST SECTION WEIGHT 17410 lbs+ [7900] kg+ NO. OF SHIPPING SECTIONS 2 DRAWN BY: JLG