JNIT	CLOSED CIRCUIT COOLER	
4ODEL #	ATWR 17-3I 12-7	SCALE NTS

EVAPCO, INC. Evapeo

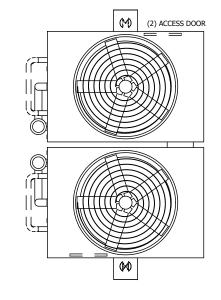
DWG. # WB3171206-DRD-SF REV. SERIAL # DATE 7/18/2025

FACE D

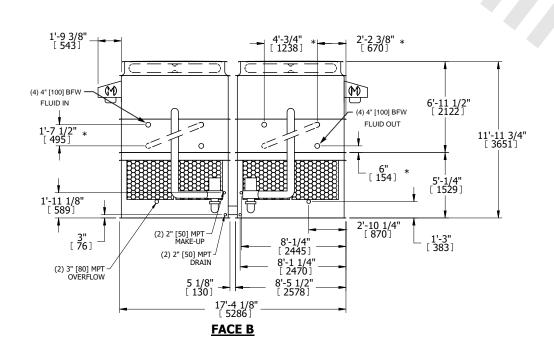
NOTES:

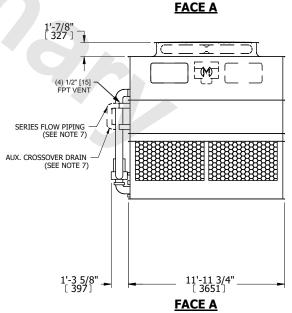
- 1. (M)- FAN MOTOR LOCATION
- 2. HÉAVIEST SECTION IS UPPER SECTION
- 3. MPT DENOTES MALE PIPE THREAD
 FPT DENOTES FEMALE PIPE THREAD
 BFW DENOTES BEVELED FOR WELDING
 GVD DENOTES GROOVED
 FLG DENOTES FLANGE
 PE DENOTES PLAIN END
- 4. +UNIT WEIGHT DOES NOT INCLUDE ACCESSORIES (SEE ACCESSORY DRAWINGS)
- 5. MAKE-UP WATÈR PRESSURE 20 psi MIN [137 kPa], 50 psi MAX [344 kPa] 6. *-APPROXIMATE DIMENSIONS DO NOT USE
- 6. *-APPROXIMATE DIMENSIONS DO NOT USE FOR PRE-FABRICATION OF CONNECTING PIPING
- SERIES FLOW PIPING AND AUX. CROSSOVER DRAIN BY OTHERS.
- 8. 3/4" [19mm] DIA. MOUNTING HOLES. REFER TO RECOMMENDED STEEL SUPPORT DRAWING.
- 9. DIMENSIONS LISTED AS FOLLOWS: ENGLISH FT-IN METRIC [mm]

FACE C



FACE B PLAN VIEW





SHIPPING 20320 lbs+ [9220] kg+ OPERATING WEIGHT

31200 lbs+ [14155] kg+

HEAVIEST SECTION
WEIGHT

8360 lbs+ [3795] kg+ NO. OF SHIPPING SECTIONS

DRAWN BY: JLG