UNIT CLOSED CIRCUIT COOLER

MODEL # ATWB 24-4K12-Z SCALE NTS

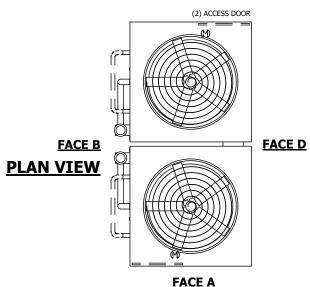
EVAPCO, INC. Evapeo

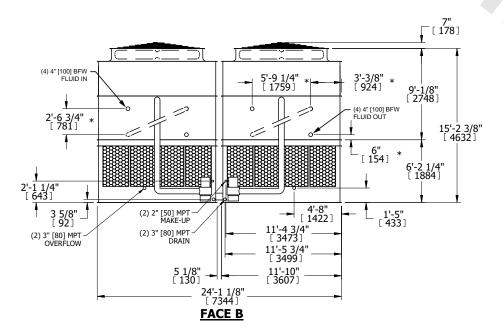
DWG. # WB3241208-DRD-SF REV. SERIAL # DATE 9/14/2025

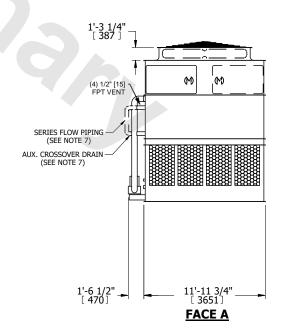
NOTES:

- 1. (M)- FAN MOTOR LOCATION
- 2. HEAVIEST SECTION IS UPPER SECTION
- 2. HEAVIEST SECTION IS OFFER SECTION
 3. MPT DENOTES MALE PIPE THREAD
 FPT DENOTES FEMALE PIPE THREAD
 BFW DENOTES BEVELED FOR WELDING
 GVD DENOTES GROOVED
 FLG DENOTES FLANGE
 PE DENOTES PLAIN END
- 4. +UNIT WEIGHT DOES NOT INCLUDE ACCESSORIES (SEE ACCESSORY DRAWINGS)
- 5. MAKE-UP WATER PRESSURE 20 psi MIN [137 kPa], 50 psi MAX [344 kPa]
- 6. *-APPROXIMATE DIMENSIONS DO NOT USE FOR PRE-FABRICATION OF CONNECTING PIPING
- SERIES FLOW PIPING AND AUX. CROSSOVER DRAIN BY OTHERS.
- 8. 3/4" [19MM] DIA. MOUNTING HOLES. REFER TO RECOMMENDED STEEL SUPPORT DRAWING.
- 9. DIMENSIONS LISTED AS FOLLOWS: ENGLISH FT-IN METRIC [mm]









CTIONS 4 DRAWN BY: JLG

SHIPPING WEIGHT 33240 lbs+ [15080] kg+ OPERATING WEIGHT

52120 lbs+ [23645] kg+

HEAVIEST SECTION
WEIGHT

13910 lbs+ [6310] kg+

NO. OF SHIPPING SECTIONS