UNIT **CLOSED CIRCUIT COOLER** MODEL # NTS ATWB 24-4L20-Z

EVAPCO, INC. Evapco

WB3242008-DRC-SF

SERIAL #

DWG. #

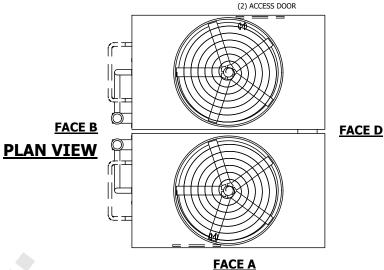
REV.

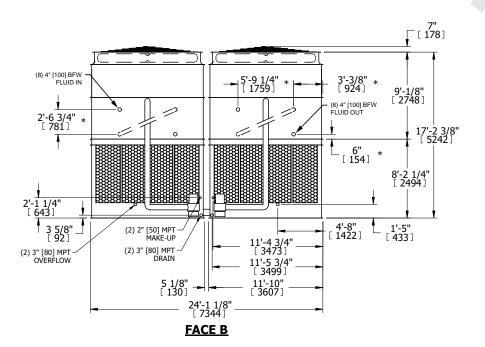
DATE 9/13/2025

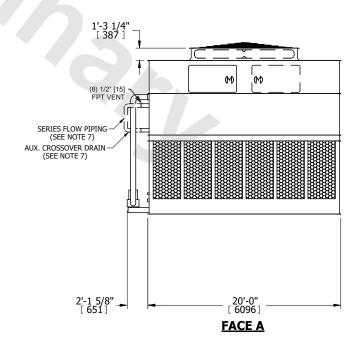
NOTES:

- 1. (M)- FAN MOTOR LOCATION
- 2. HÉAVIEST SECTION IS UPPER SECTION
- 3. MPT DENOTES MALE PIPE THREAD FPT DENOTES FEMALE PIPE THREAD BFW DENOTES BEVELED FOR WELDING **GVD DENOTES GROOVED** FLG DENOTES FLANGE PE DENOTES PLAIN END
- 4. +UNIT WEIGHT DOES NOT INCLUDE ACCESSORIES (SEE ACCESSORY DRAWINGS)
- 5. MAKE-UP WATER PRESSURE
- 20 psi MIN [137 kPa], 50 psi MAX [344 kPa] 6. *-APPROXIMATE DIMENSIONS DO NOT USE FOR PRE-FABRICATION OF CONNECTING
- 7. SERIES FLOW PIPING AND AUX. CROSSOVER DRAIN BY OTHERS.
- 8. 3/4" [19mm] DIA. MOUNTING HOLES. REFER TO RECOMMENDED STEEL SUPPORT DRAWING.
- 9. DIMENSIONS LISTED AS FOLLOWS: **ENGLISH FT-IN** METRIC [mm]









SHIPPING 52280 lbs+ [23715] kg+ WEIGHT

OPERATING WEIGHT

83960 lbs+ [38085] kg+

HEAVIEST SECTION WEIGHT

21630 lbs+ [9815] kg+

NO. OF SHIPPING SECTIONS

DRAWN BY: JLG