UNIT	CLOSED CIRCUIT COOLER	
MODEL #	ATWR 24-7I 24-7	SCALE NTS

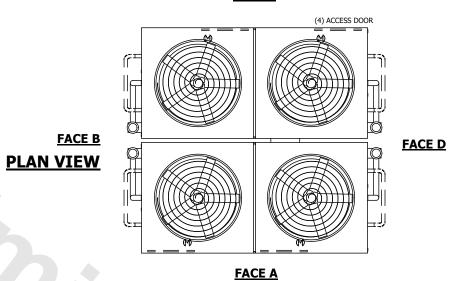
EVAPCO, INC. Evapco

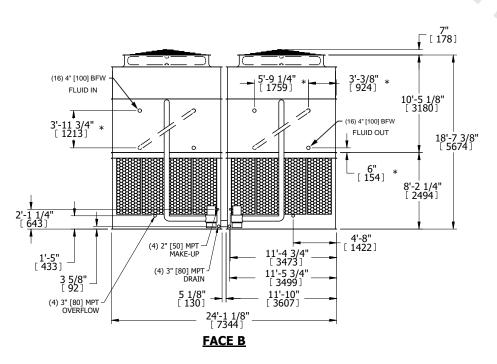
DWG. # REV. WB3242414-DRD-SF DATE 8/31/2025 SERIAL #

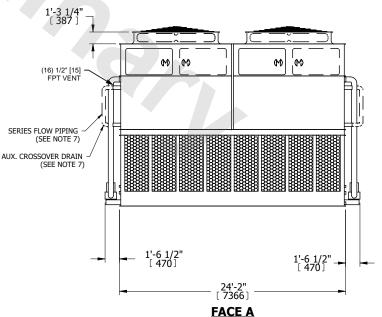
## NOTES:

- 1. (M)- FAN MOTOR LOCATION
- 2. HÉAVIEST SECTION IS UPPER SECTION
- 3. MPT DENOTES MALE PIPE THREAD FPT DENOTES FEMALE PIPE THREAD BFW DENOTES BEVELED FOR WELDING **GVD DENOTES GROOVED** FLG DENOTES FLANGE PE DENOTES PLAIN END
- 4. +UNIT WEIGHT DOES NOT INCLUDE ACCESSORIES (SEE ACCESSORY DRAWINGS)
- 5. MAKE-UP WATER PRESSURE
- 20 psi MIN [137 kPa], 50 psi MAX [344 kPa] 6. \*-APPROXIMATE DIMENSIONS DO NOT USE FOR PRE-FABRICATION OF CONNECTING
- 7. SERIES FLOW PIPING AND AUX. CROSSOVER DRAIN BY OTHERS.
- 8. 3/4" [19MM] DIA. MOUNTING HOLES. REFER TO RECOMMENDED STEEL SUPPORT DRAWING.
- 9. DIMENSIONS LISTED AS FOLLOWS: **ENGLISH FT-IN** METRIC [MM]

## **FACE C**







**SHIPPING** 95580 lbs+ [43355] kg+ WEIGHT

**OPERATING** WEIGHT

143120 lbs+ [64920] kg+

HEAVIEST SECTION WEIGHT

21100 lbs+ [9575] kg+

NO. OF SHIPPING SECTIONS

DRAWN BY: JLG