JNIT	CLOSED CIRCUIT COOLER	
MODEL #	ATWB 24-7N28-Z	SCALE NTS

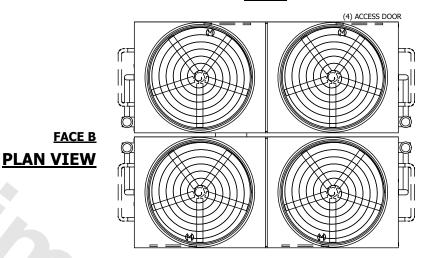
EVAPCO, INC. Evapeo

DWG. # WB3242814-DRC-SF REV. SERIAL # DATE 6/18/2025

NOTES:

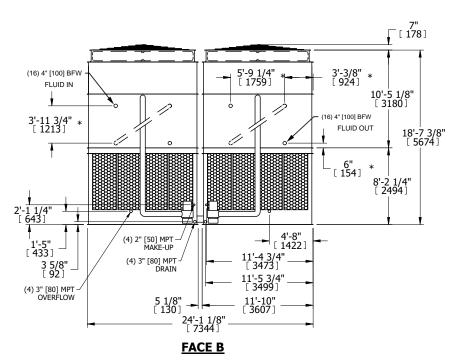
- 1. (M)- FAN MOTOR LOCATION
- 2. HÉAVIEST SECTION IS UPPER SECTION
- 3. MPT DENOTES MALE PIPE THREAD
 FPT DENOTES FEMALE PIPE THREAD
 BFW DENOTES BEVELED FOR WELDING
 GVD DENOTES GROOVED
 FLG DENOTES FLANGE
 PE DENOTES PLAIN END
- 4. +UNIT WEIGHT DOES NOT INCLUDE ACCESSORIES (SEE ACCESSORY DRAWINGS)
- 5. MAKE-UP WATÈR PRESSURE 20 psi MIN [137 kPa], 50 psi MAX [344 kPa] 6. *-APPROXIMATE DIMENSIONS DO NOT USE
- 6. *-APPROXIMATE DIMENSIONS DO NOT USE FOR PRE-FABRICATION OF CONNECTING PIPING
- 7. SERIES FLOW PIPING AND AUX. CROSSOVER DRAIN BY OTHERS.
- 8. 3/4" [19mm] DIA. MOUNTING HOLES. REFER TO RECOMMENDED STEEL SUPPORT DRAWING.
- 9. DIMENSIONS LISTED AS FOLLOWS: ENGLISH FT-IN METRIC [mm]

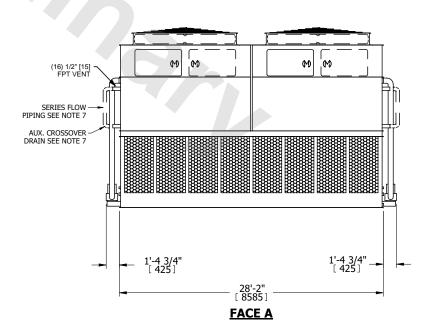
FACE C



FACE D

FACE A





SHIPPING WEIGHT 111000 lbs+ [50350] kg+

OPERATING WEIGHT

166820 lbs+ [75670] kg+

HEAVIEST SECTION WEIGHT

24640 lbs+ [11180] kg+

NO. OF SHIPPING SECTIONS

DRAWN BY: JLG