JNIT	CLOSED CIRCUIT COOLER	
10DEL #	ATWB 24-3M40-7	SCALE NITS

EVAPCO, INC. Evapeo

DWG. # WB3244006-DRC-SF REV. SERIAL # DATE 9/14/2025

DRAWN BY: JLG

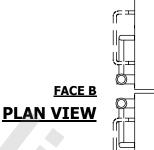
NO. OF SHIPPING SECTIONS

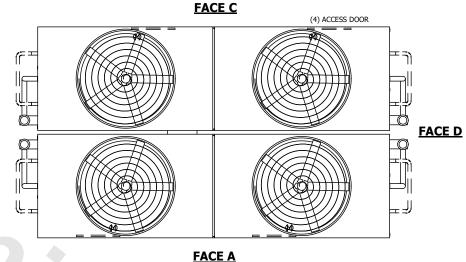
NOTES:

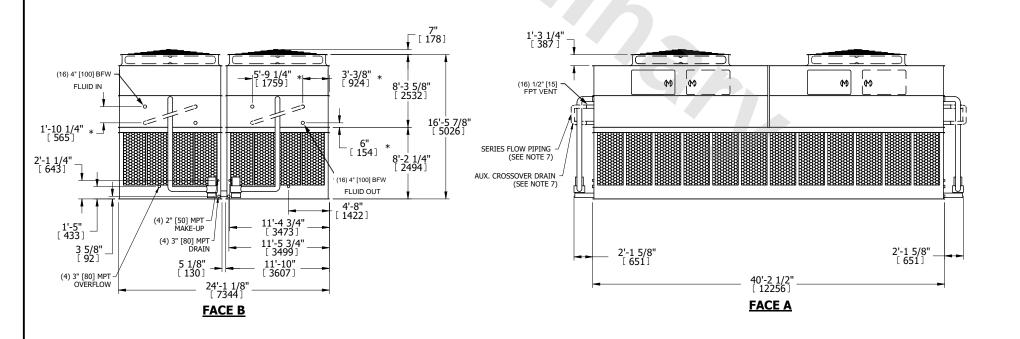
SHIPPING

WEIGHT

- 1. (M)- FAN MOTOR LOCATION
- 2. HEAVIEST SECTION IS UPPER SECTION
- 3. MPT DENOTES MALE PIPE THREAD FPT DENOTES FEMALE PIPE THREAD BFW DENOTES BEVELED FOR WELDING GVD DENOTES GROOVED FLG DENOTES FLANGE PE DENOTES PLAIN END
- 4. +UNIT WEIGHT DOES NOT INCLUDE ACCESSORIES (SEE ACCESSORY DRAWINGS)
- 5. MAKE-UP WATER PRESSURE 20 psi MIN [137 kPa], 50 psi MAX [344 kPa]
- 6. *-APPROXIMATE DIMENSIONS DO NOT USE FOR PRE-FABRICATION OF CONNECTING PIPING
- 7. SERIES FLOW PIPING AND AUX. CROSSOVER DRAIN BY OTHERS.
- 8. 3/4" [19MM] DIA. MOUNTING HOLES. REFER TO RECOMMENDED STEEL SUPPORT DRAWING.
- 9. DIMENSIONS LISTED AS FOLLOWS: ENGLISH FT-IN METRIC [MM]







147800 lbs+ [67045] kg+

HEAVIEST SECTION

WEIGHT

17900 lbs+ [8120] kg+

OPERATING

WEIGHT

89740 lbs+ [40710] kg+