UNIT **CLOSED CIRCUIT COOLER** MODEL # NTS ATWB 20-3M18-Z

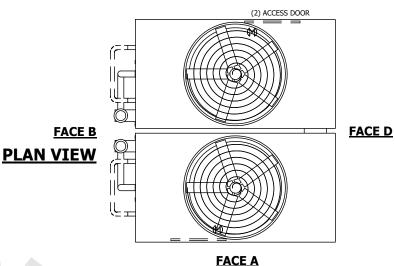
EVAPCO, INC. evapco

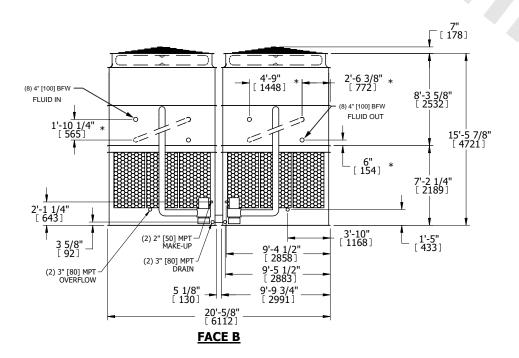
DWG. # REV. WB36M1806-DRC-SF DATE 7/16/2025 SERIAL #

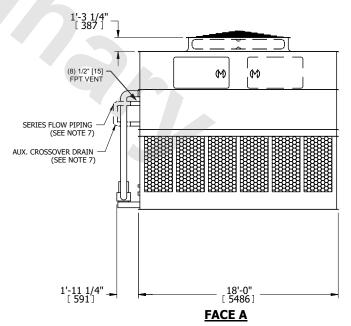
## NOTES:

- 1. (M)- FAN MOTOR LOCATION
- 2. HEAVIEST SECTION IS UPPER SECTION
- 3. MPT DENOTES MALE PIPE THREAD FPT DENOTES FEMALE PIPE THREAD BFW DENOTES BEVELED FOR WELDING **GVD DENOTES GROOVED** FLG DENOTES FLANGE
  - PE DENOTES PLAIN END
- 4. +UNIT WEIGHT DOES NOT INCLUDE ACCESSORIES (SEE ACCESSORY DRAWINGS)
- 5. MAKE-UP WATER PRESSURE 20 psi MIN [137 kPa], 50 psi MAX [344 kPa]
- 6. \*-APPROXIMATE DIMENSIONS DO NOT USE FOR PRE-FABRICATION OF CONNECTING
- 7. SERIES FLOW PIPING AND AUX. CROSSOVER DRAIN BY OTHERS.
- 8. 3/4" [19mm] DIA. MOUNTING HOLES. REFER TO RECOMMENDED STEEL SUPPORT DRAWING.
- 9. DIMENSIONS LISTED AS FOLLOWS: **ENGLISH FT-IN** METRIC [mm]









**SHIPPING** 35840 lbs+ [16260] kg+ WEIGHT

**OPERATING** WEIGHT

58400 lbs+ [26490] kg+

HEAVIEST SECTION WEIGHT

14250 lbs+ [6465] kg+

NO. OF SHIPPING SECTIONS

DRAWN BY: SLR