UNIT	CLOSED CIRCUIT COOLER	
MODEL #	ATWB 20-4I24-Z	SCALE NTS

EVAPCO, INC. Evapeo



DWG. # REV. WB36M2408-DRC-SF DATE 7/10/2025 SERIAL #

DRAWN BY:

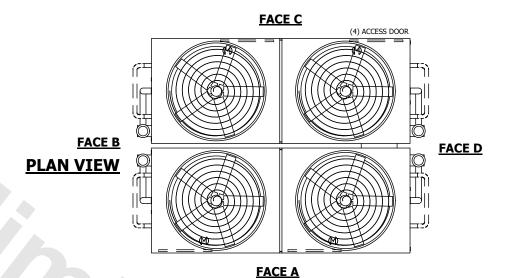
NO. OF SHIPPING SECTIONS

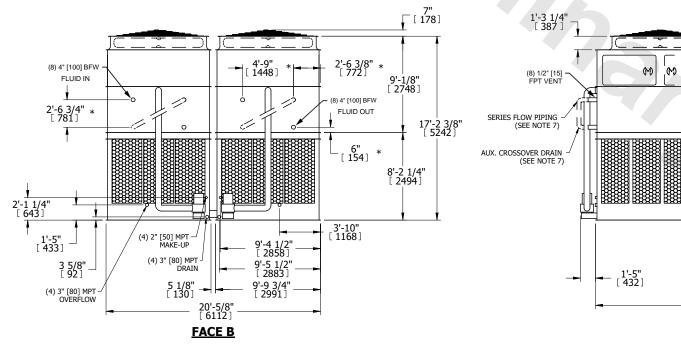
## NOTES:

**SHIPPING** 

WEIGHT

- 1. (M)- FAN MOTOR LOCATION
- 2. HÉAVIEST SECTION IS UPPER SECTION
- 3. MPT DENOTES MALE PIPE THREAD FPT DENOTES FEMALE PIPE THREAD BFW DENOTES BEVELED FOR WELDING **GVD DENOTES GROOVED** FLG DENOTES FLANGE PE DENOTES PLAIN END
- 4. +UNIT WEIGHT DOES NOT INCLUDE ACCESSORIES (SEE ACCESSORY DRAWINGS)
- 5. MAKE-UP WATER PRESSURE
- 20 psi MIN [137 kPa], 50 psi MAX [344 kPa] 6. \*-APPROXIMATE DIMENSIONS DO NOT USE FOR PRE-FABRICATION OF CONNECTING
- 7. SERIES FLOW PIPING AND AUX. CROSSOVER DRAIN BY OTHERS.
- 8. 3/4" [19mm] DIA. MOUNTING HOLES. REFER TO RECOMMENDED STEEL SUPPORT DRAWING.
- 9. DIMENSIONS LISTED AS FOLLOWS: **ENGLISH FT-IN** METRIC [mm]



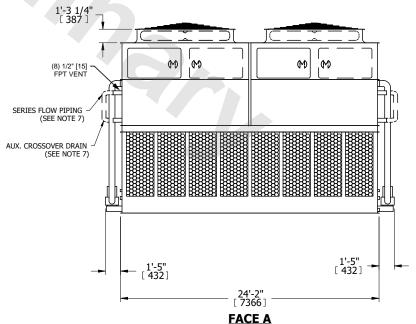


90360 lbs+ [40990] kg+

OPERATING

WEIGHT

57700 lbs+ [26175] kg+



11720 lbs+ [5320] kg+

HEAVIEST SECTION

WEIGHT