UNIT	CLOSED CIRCUIT COOLER		
MODEL #	ATWB 7-6K14	SCALE	NTS

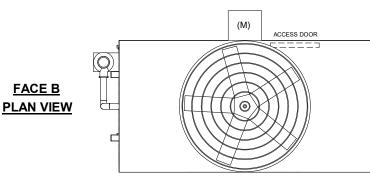
EVAPCO, INC. Evapeo

DWG.#	CW4C071412-DRA-ST	REV	-
SERIAL #		DATE:	8/23/2025

## NOTES

- 1. (M)- FAN MOTOR LOCATION
- 2. HEAVIEST SECTION IS FAN/CASING SECTION
- 3. MPT DENOTES MALE PIPE THREAD
  FPT DENOTES FEMALE PIPE THREAD
  BFW DENOTES BEVELED FOR WELDING
  GVD DENOTES GROOVED
  FLG DENOTES FLANGE
  PE DENOTES PLAIN END
- 4. +UNIT WEIGHT DOES NOT INCLUDE ACCESSORIES (SEE ACCESSORY DRAWINGS)
- 5. MAKE-UP WATER PRESSURE 20 psi MIN [137 kPa], 50 psi MAX [344 kPa]
- 6. \*-APPROXIMATE DIMENSIONS DO NOT USE FOR PRE-FABRICATION OF CONNECTING PIPING
- 7. 3/4" [19mm] DIA. MOUNTING HOLES. REFER TO RECOMMENDED STEEL SUPPORT DRAWING.
- 8. DIMENSIONS LISTED AS FOLLOWS: ENGLISH FT-IN METRIC [mm]

## FACE C

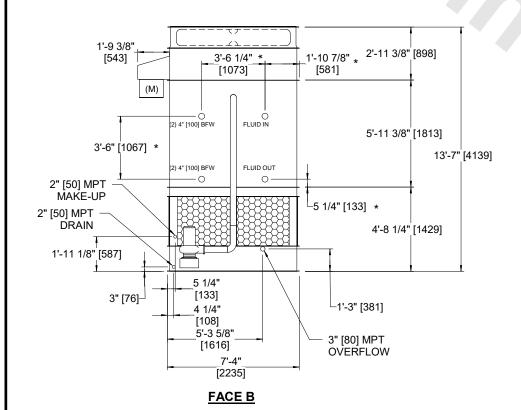


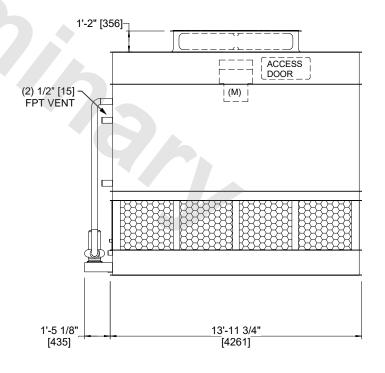
FACE D

DRAWN BY:

**JLG** 

**FACE A** 





FACE A

 
 SHIPPING WEIGHT
 15550 lbs+ [7055] kg+
 OPERATING WEIGHT
 21270 lbs+ [9650] kg+
 HEAVIEST SECTION WEIGHT
 13360 lbs+ [6060] kg+
 NO. OF SHIPPING SECTIONS