UNIT	CLOSED CIRCUIT COOLER		
MODEL #	LSWE 4-3K18-Z	SCALE NTS	
NOTES:			



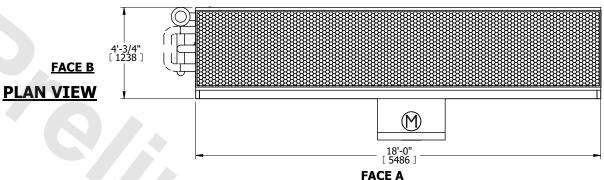
DWG. # WLE041806-DRD-SF REV. SERIAL # DATE 7/12/2025

- 1. (M)- FAN MOTOR LOCATION
- 2. MPT DENOTES MALE PIPE THREAD FPT DENOTES FEMALE PIPE THREAD BFW DENOTES BEVELED FOR WELDING GVD DENOTES GROOVED

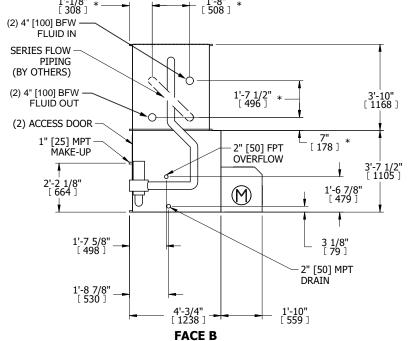
GVD DENOTES GROOVED FLG DENOTES FLANGE

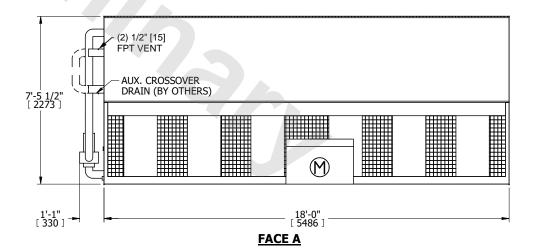
- PE DENOTES PLAIN END
- 3. +UNIT WEIGHT DOES NOT INCLUDE ACCESSORIES (SEE ACCESSORY DRAWINGS)
- 4. 3/4" [19mm] DIA. MOUNTING HOLES. REFER TO RECOMMENDED STEEL SUPPORT DRAWING
- 5. DIMENSIONS LISTED AS FOLLOWS: ENGLISH FT IN [METRIC] [mm]
- 6. \* APPROXIMATE DIMENSIONS DO NOT USE FOR PRE-FABRICATION OF CONNECTING PIPING
- 7. HEAVIEST SECTION IS COIL SECTION
- 8. MAKE-UP WATER PRESSURE
- 20 psi [137 kPa] MIN, 50 psi [344 kPa] MAX 9. MAKE-UP CONNECTION LOCATED 7-5/8" [194]
- 9. MAKE-UP CONNECTION LOCATED 7-5/8 [194] FROM CONNECTION END OF UNIT
- 10. SERIES FLOW PIPING AND AUX. CROSSOVER DRAIN ARE BY OTHERS

## FACE C



"\*\_\_\_\_ 1'-8" \*





**FACE D**