UNIT **CLOSED CIRCUIT COOLER** MODEL # NTS LSWE 8P-4L24-Z

EVAPCO, INC. Evapco



DWG. # REV. WLEP82408-DRD-SF DATE 7/8/2025 SERIAL #

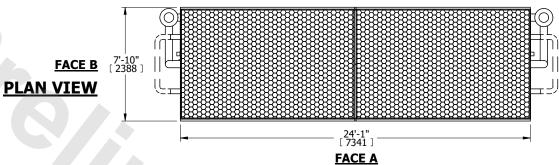
NOTES:

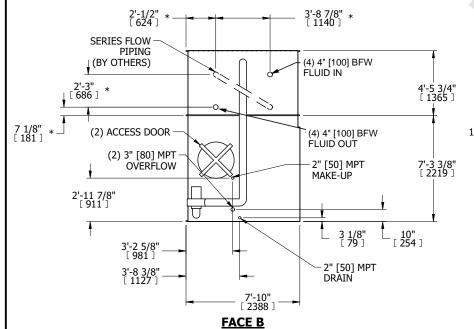
- 1. (M)- FAN MOTOR LOCATION
- 2. MPT DENOTES MALE PIPE THREAD FPT DENOTES FEMALE PIPE THREAD BFW DENOTES BEVELED FOR WELDING GVD DENOTES GROOVED

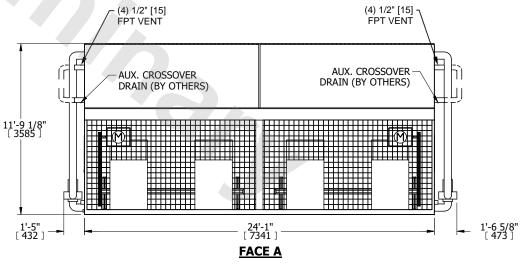
FLG DENOTES FLANGE PE DENOTES PLAIN END

- 3. +UNIT WEIGHT DOES NOT INCLUDE ACCESSORIES (SEE ACCESSORY DRAWINGS)
- 4. 3/4" [19mm] DIA. MOUNTING HOLES. REFER TÓ RECOMMENDED STEEL SUPPORT DRAWING
- 5. DIMENSIONS LISTED AS FOLLOWS: ENGLISH FT IN [METRIC] [mm]
- 6. * APPROXIMATE DIMENSIONS DO NOT USE FOR PRE-FABRICATION OF CONNECTING PIPING
- 7. HEAVIEST SECTION IS COIL SECTION
- 8. MAKE-UP WATER PRESSURE 20 psi [137 kPa] MIN, 50 psi [344 kPa] MAX
- 9. SERIES FLOW PIPING AND AUX. CROSSOVER DRAIN ARE BY OTHERS

FACE C







SHIPPING WEIGHT

22380 lbs+ [10155] kg+

OPERATING WEIGHT

33570 lbs+ [15230] kg+

HEAVIEST SECTION WEIGHT

7320 lbs+ [3325] kg+

NO. OF SHIPPING SECTIONS

DRAWN BY:

FACE D