UNIT	CLOSED CIRCUIT COOLER	
MODEL #	LSWE 10-3012-Z	SCALE NTS

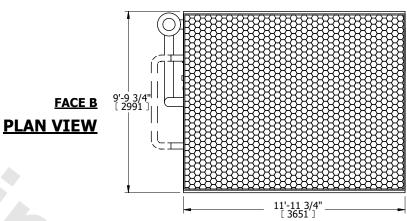


DWG. # WLETM1206-DRD-SF REV. SERIAL # DATE 8/20/2025

NOTES:

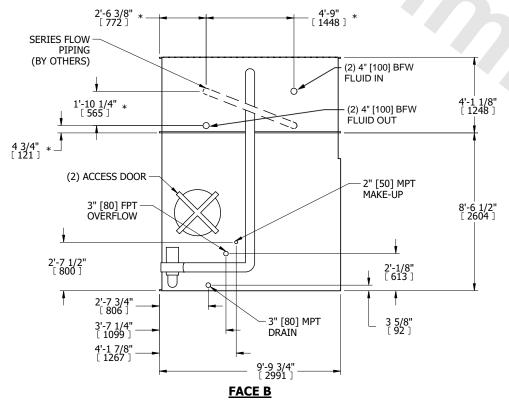
- 1. (M)- FAN MOTOR LOCATION
- 2. MPT DENOTES MALE PIPE THREAD FPT DENOTES FEMALE PIPE THREAD BFW DENOTES BEVELED FOR WELDING GVD DENOTES GROOVED FLG DENOTES FLANGE
- FLG DENOTES FLANGE
 PE DENOTES PLAIN END
- +UNIT WEIGHT DOES NOT INCLUDE ACCESSORIES (SEE ACCESSORY DRAWINGS)
- 4. 3/4" [19mm] DIA. MOUNTING HOLES. REFER TÓ RECOMMENDED STEEL SUPPORT DRAWING
- 5. DIMENSIONS LISTED AS FOLLOWS: ENGLISH FT IN IMETRIC] [mm]
- 6. * APPROXIMATE DIMENSIONS DO NOT USE FOR PRE-FABRICATION OF CONNECTING PIPING
- 7. HEAVIEST SECTION IS COIL SECTION
- 8. MAKE-UP WATER PRESSURE
- 20 psi [137 kPa] MIN, 50 psi [344 kPa] MAX 9. SERIES FLOW PIPING AND AUX. CROSSOVER
- 9. SERIES FLOW PIPING AND AUX. CROSSOVER DRAIN ARE BY OTHERS

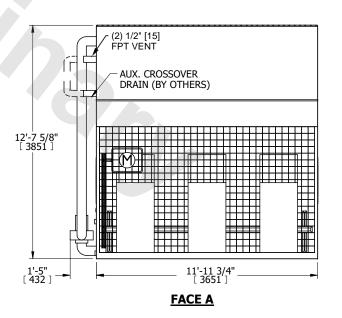
FACE C



FACE D







SHIPPING WEIGHT 12940 lbs+ [5870] kg+ OPERATING WEIGHT

19410 lbs+ [8805] kg+

HEAVIEST SECTION WEIGHT

7880 lbs+ [3575] kg+

NO. OF SHIPPING SECTIONS

DRAWN BY: