JNIT	CLOSED CIRCUIT COOLER	
10del #	LSWF 10-4N18-7	SCALE NTS



DWG. # REV. WLETM1808-DRD-SF DATE 8/20/2025 SERIAL #

NOTES:

- 1. (M)- FAN MOTOR LOCATION
- 2. MPT DENOTES MALE PIPE THREAD FPT DENOTES FEMALE PIPE THREAD BFW DENOTES BEVELED FOR WELDING **GVD DENOTES GROOVED**
 - FLG DENOTES FLANGE PE DENOTES PLAIN END
- 3. +UNIT WEIGHT DOES NOT INCLUDE ACCESSORIES (SEE ACCESSORY DRAWINGS)
- 4. 3/4" [19mm] DIA. MOUNTING HOLES. REFER TO RECOMMENDED STEEL SUPPORT DRAWING
- 5. DIMENSIONS LISTED AS FOLLOWS: ENGLISH FT IN
- 6. * APPROXIMATE DIMENSIONS DO NOT USE FOR PRE-FABRICATION OF CONNECTING PIPING
- 7. HEAVIEST SECTION IS COIL SECTION
- 8. MAKE-UP WATER PRESSURE
- 20 psi [137 kPa] MIN, 50 psi [344 kPa] MAX 9. SERIES FLOW PIPING AND AUX. CROSSOVER DRAIN ARE BY OTHERS

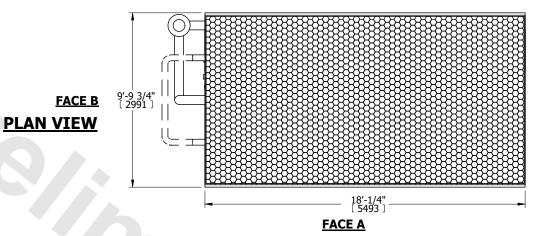
3" [80] FPT OVERFLOW

2'-7 3/4' [806]

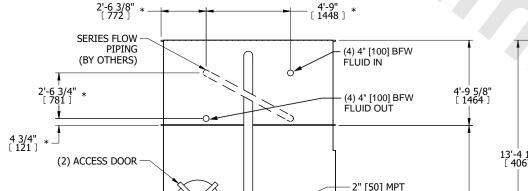
3'-7 1/4' [1099]

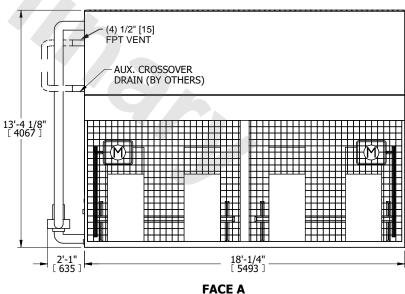
4'-1 7/8' [1267]

FACE C



FACE D





SHIPPING 21950 lbs+ [9960] kg+ WEIGHT

2'-7 1/2"

OPERATING WEIGHT

3" [80] MPT

DRAIN

9'-9 3/4' [2991]

FACE B

32690 lbs+ [14830] kg+

2'-1/8" [613]

MAKE-UP

HEAVIEST SECTION WEIGHT

8'-6 1/2" [2604]

14340 lbs+ [6505] kg+

NO. OF SHIPPING SECTIONS

DRAWN BY: