UNIT	CLOSED CIRCUIT COOLER	
MODEL #	LSWE 8P-7M12	SCALE NTS

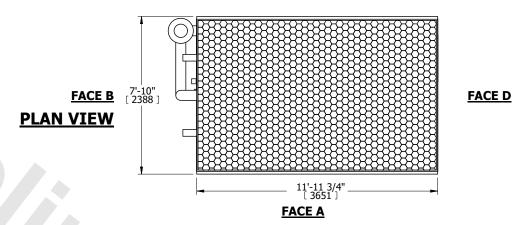
EVAPCO, INC. Evapeo

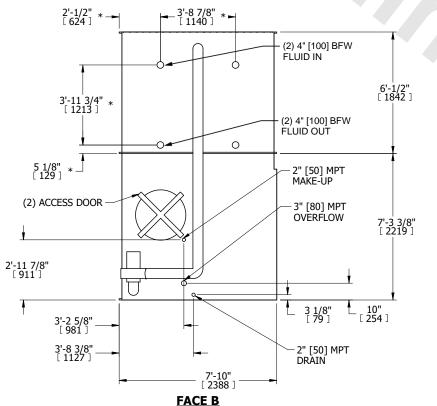
DWG. # WLEP81214-DRD-ST REV. SERIAL # DATE 8/18/2025

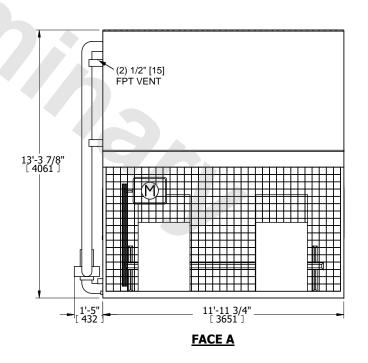
## NOTES:

- 1. (M)- FAN MOTOR LOCATION
- 2. HÉAVIEST SECTION IS COIL SECTION
- 3. MPT DENOTES MALE PIPE THREAD FPT DENOTES FEMALE PIPE THREAD
- BFW DENOTES BEVELED FOR WELDING
- GVD DENOTES GROOVED FLG DENOTES FLANGE
- PE DENOTES PLAIN END
- 4. +UNIT WEIGHT DOES NOT INCLUDE ACCESSORIES (SEE ACCESSORY DRAWINGS)
- 5. 3/4" [19mm] DIA. MOUNTING HOLES. REFER TO RECOMMENDED STEEL SUPPORT DRAWING
- 6. DIMENSIONS LISTED AS FOLLOWS: ENGLISH FT IN
  [METRIC] [mm]
- 7. \* APPROXIMATE DIMENSIONS DO NOT
- USE FOR PRE-FABRICATION OF CONNECTING PIPING
- 8. MAKE-UP WATER PRESSURE 20 psi [137 kPa] MIN, 50 psi [344 kPa] MAX

## **FACE C**







SHIPPING WEIGHT

15550 lbs+ [7055] kg+

OPERATING WEIGHT

22670 lbs+ [10285] kg+

HEAVIEST SECTION WEIGHT

11680 lbs+ [5300] kg+

NO. OF SHIPPING SECTIONS

DRAWN BY: