JNIT	CLOSED CIRCUIT COOLER	
10DEL #	eco-I SWF 4-4I6-7	SCALE NTS

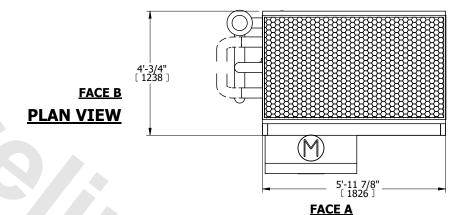
EVAPCO, INC. Evapeo

DWG. # REV. WLE040608-DRD-SF DATE 8/27/2025 SERIAL #

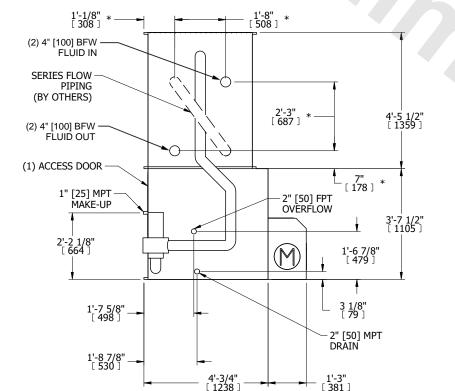
## NOTES:

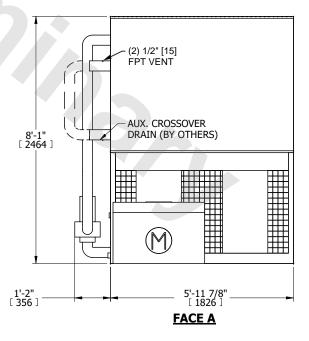
- 1. (M)- FAN MOTOR LOCATION
- 2. MPT DENOTES MALE PIPE THREAD FPT DENOTES FEMALE PIPE THREAD BFW DENOTES BEVELED FOR WELDING **GVD DENOTES GROOVED** FLG DENOTES FLANGE PE DENOTES PLAIN END
- 3. +UNIT WEIGHT DOES NOT INCLUDE ACCESSORIES (SEE ACCESSORY DRAWINGS)
- 4. 3/4" [19mm] DIA. MOUNTING HOLES. REFER TO RECOMMENDED STEEL SUPPORT DRAWING
- 5. DIMENSIONS LISTED AS FOLLOWS: ENGLISH FT IN [METRIC] [mm]
- 6. \* APPROXIMATE DIMENSIONS DO NOT USE FOR PRE-FABRICATION OF CONNECTING PIPING
- 7. HEAVIEST SECTION IS COIL SECTION
- 8. MAKE-UP WATER PRESSURE
- 20 psi [137 kPa] MIN, 50 psi [344 kPa] MAX
- 9. MAKE-UP CONNECTION LOCATED 7-5/8" [194] FROM CONNECTION END OF UNIT
- 10. SERIES FLOW PIPING AND AUX. CROSSOVER DRAIN ARE BY OTHERS

## **FACE C**



**FACE D** 





DRAWN BY: NO. OF SHIPPING SECTIONS

**SHIPPING** 3670 lbs+ [1665] kg+ WEIGHT

OPERATING WEIGHT

**FACE B** 

4830 lbs+ [2195] kg+

HEAVIEST SECTION WEIGHT

2460 lbs+ [1120] kg+