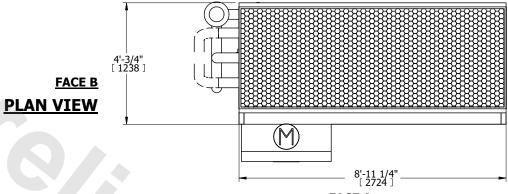
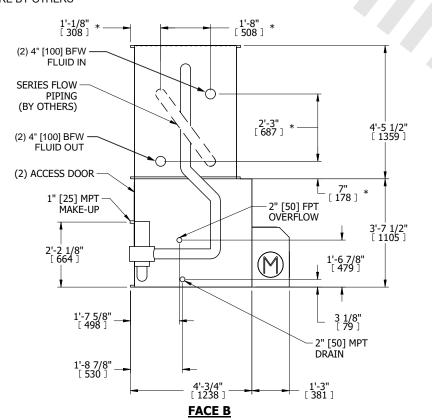
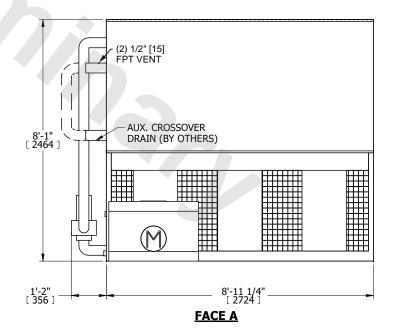
UNIT CLOSED CIRCUIT COOLER		OOLER	EVADCO TNC evapco	DWG. # WLE040908-DRD-SF
MODEL #	eco-LSWE 4-4H9-Z	SCALE NTS	EVAPCO, INC. Evapeo	SERIAL #
1. (M)- F. 2. MPT D FPT D	NOTES:  1. (M)- FAN MOTOR LOCATION  2. MPT DENOTES MALE PIPE THREAD FPT DENOTES FEMALE PIPE THREAD BEW DENOTES REVELED FOR WELDING		FACE C	

- **GVD DENOTES GROOVED** FLG DENOTES FLANGE PE DENOTES PLAIN END
- 3. +UNIT WEIGHT DOES NOT INCLUDE ACCESSORIES (SEE ACCESSORY DRAWINGS)
- 4. 3/4" [19mm] DIA. MOUNTING HOLES. REFER TO RECOMMENDED STEEL SUPPORT DRAWING
- 5. DIMENSIONS LISTED AS FOLLOWS: ENGLISH FT IN [METRIC] [mm]
- 6. \* APPROXIMATE DIMENSIONS DO NOT USE FOR PRE-FABRICATION OF CONNECTING PIPING
- 7. HEAVIEST SECTION IS COIL SECTION
- 8. MAKE-UP WATER PRESSURE
- 20 psi [137 kPa] MIN, 50 psi [344 kPa] MAX
- 9. MAKE-UP CONNECTION LOCATED 7-5/8" [194] FROM CONNECTION END OF UNIT
- 10. SERIES FLOW PIPING AND AUX. CROSSOVER DRAIN ARE BY OTHERS



**FACE A** 





**SHIPPING** 5080 lbs+ [2305] kg+ WEIGHT

OPERATING WEIGHT

6830 lbs+ [3100] kg+

HEAVIEST SECTION WEIGHT

3540 lbs+ [1610] kg+

NO. OF SHIPPING SECTIONS

DRAWN BY: TLS

REV.

**FACE D** 

DATE 8/27/2025