JNIT	CLOSED CIRCUIT COOLER	
10DEL #	eco-LSWE 8P-6O12-Z	SCALE NTS

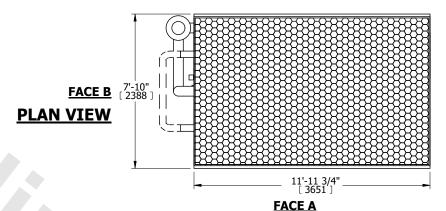
EVAPCO, INC. Evapeo

DWG. # REV. WLEP81212-DRE-SF DATE 8/17/2025 SERIAL #

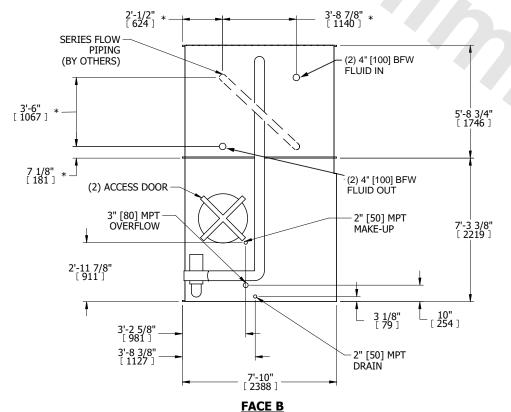
NOTES:

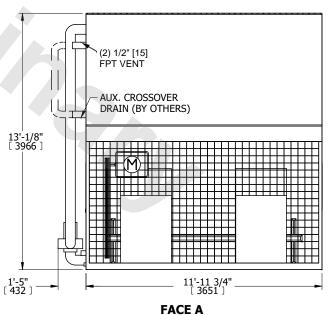
- 1. (M)- FAN MOTOR LOCATION
- 2. MPT DENOTES MALE PIPE THREAD FPT DENOTES FEMALE PIPE THREAD BFW DENOTES BEVELED FOR WELDING **GVD DENOTES GROOVED**
 - FLG DENOTES FLANGE PE DENOTES PLAIN END
- 3. +UNIT WEIGHT DOES NOT INCLUDE ACCESSORIES (SEE ACCESSORY DRAWINGS)
- 4. 3/4" [19mm] DIA. MOUNTING HOLES. REFER TO RECOMMENDED STEEL SUPPORT DRAWING
- 5. DIMENSIONS LISTED AS FOLLOWS: ENGLISH FT IN [METRIC] [mm]
- 6. * APPROXIMATE DIMENSIONS DO NOT USE FOR PRE-FABRICATION OF CONNECTING PIPING
- 7. HEAVIEST SECTION IS COIL SECTION
- 8. MAKE-UP WATER PRESSURE
- 20 psi [137 kPa] MIN, 50 psi [344 kPa] MAX 9. SERIES FLOW PIPING AND AUX. CROSSOVER DRAIN ARE BY OTHERS

FACE C



FACE D





SHIPPING 17640 lbs+ [8005] kg+ WEIGHT

OPERATING WEIGHT

24240 lbs+ [11000] kg+

HEAVIEST SECTION WEIGHT

13600 lbs+ [6170] kg+

NO. OF SHIPPING SECTIONS

DRAWN BY: